

Report of Independent Auditors and Continuing Care Liquid Reserve Schedules with Supplementary Schedules

Masonic Homes of California

October 31, 2020



Masonic Homes of California Continuing Care Contract Annual Report Part 1

February 24,2021

Annette Kite DSS 744 P St. MS 10-90 Sacramento, CA 95814

Dear Ms. Kite:

I am the President and CEO for the Masonic Homes of California, 34400 Mission Boulevard, Union City, California. In connection with the Annual Report of the Masonic Homes of California as of and for the year ended October 31, 2020, I hereby certify to the following:

- 1. The annual reports attached hereto are to the best of my knowledge correct.
- 2. Each continuing care contract form in use by the Masonic Homes of California for new residents has been approved by the Department of Social Services.
- 3. The required liquid reserves are being maintained for prepaid continuing care contracts.

This letter is intended to fulfill the requirements of Section 3 of the Annual Report Instructions and is considered an integral part of this filing.

If you have questions regarding this matter, please feel free to contact me at (510) 471-3434.

Sincerely,

Gary Charlano

DocuSigned by:

Gary Charland, JD

President and Chief Executive Officer

Masonic Homes of California

Masonic Homes of California Continuing Care Contract Annual Report Part 2

FORM 1-1

Line		Continuing Care Residents	TOTAL
[1]		Number at beginning of fiscal year	206
[2]		Number at end of fiscal year	195
[3]		Total Lines 1 and 2	401
[4]		Multiply Line 3 by ".50" and enter result on Line 5.	x .50
[5]		Mean number of continuing care residents	201
		All Residents	
[6]		Number at beginning of fiscal year	230
[7]		Number at end of fiscal year	222
[8]		Total Lines 6 and 7	452
[9]		Multiply Line 8 by ".50" and enter result on Line 10.	x .50
[10]		Mean number of all residents	226.00
[11]		Divide the mean number of continuing care residents (Line 5) by the mean number of all residents (Line 10) and enter the result (round to two decimal places).	0.89
Line		FORM 1-2 ANNUAL PROVIDER FEE	TOTAL
[1]		Total Operating Expenses	\$46,200,322
	[a]		118,532
	[b]	Debt Service (Interest Only) \$1,	023,436
[2]		Subtotal (add Line 1a and 1b)	\$5,141,968
[3]		Subtract Line 2 from Line 1 and enter result.	\$41,058,354
[4]		Percentage allocated to continuing care residents (Form 1-1, Line 11)	89%
[5]		Total Operating Expense of Continuing Care Residents (multiply Line 3 by Line 4)	\$36,541,935
[6]		Total Amount Due (multiply Line 5 by .001)	x .001 \$36,542
PROVIDER: COMMUNITY:		Masonic Homes of California Union City	

FORM 1-1 RESIDENT POPULATION

Line	Continuing Care Residents	TOTAL
[1]	Number at beginning of fiscal year	63
[2]	Number at end of fiscal year	61
[3]	Total Lines 1 and 2	124
[4]	Multiply Line 3 by ".50" and enter result on Line 5.	x .50
[5]	Mean number of continuing care residents	62
	All Residents	
[6]	Number at beginning of fiscal year	64
[7]	Number at end of fiscal year	62
[8]	Total Lines 6 and 7	126
[9]	Multiply Line 8 by ".50" and enter result on Line 10.	x .50
[10]	Mean number of all residents	63
[11]	Divide the mean number of continuing care residents (Line 5) by the mean number of all residents (Line 10) and enter the result (round to two decimal places).	0.98
	FORM 1-2 ANNUAL PROVIDER FEE	
Line		TOTAL
[1]	Total Operating Expenses	\$9,330,053
	[a] Depreciation \$1,248,126	
	[b] Debt Service (Interest Only) \$0	
[2]	Subtotal (add Line 1a and 1b)	\$1,248,126
[3]	Subtract Line 2 from Line 1 and enter result.	\$8,081,927
[4]	Percentage allocated to continuing care residents (Form 1-1, Line 11)	98%
[5]	Total Operating Expense of Continuing Care Residents (multiply Line 3 by Line 4)	\$7,920,288
[6]	Total Amount Due (multiply Line 5 by .001)	x .001 \$7,920
PROVIDER: COMMUNITY:	Masonic Homes of California Covina	

Masonic Homes of California Continuing Care Contract Annual Report Part 3

Property Policy – AIG Specialty Insurance Co. Policy No. 044869155

Covers Grand Lodge/M	asonic Homes/Acacia	Creek/Hall Associations
----------------------	---------------------	-------------------------

Policy Limit Maximum Amount payable - Halls Only	\$ 1:	200,000,000 30% of stated value	
Buildings & Personal PropertySUBLIMITS (see policy for full sublimits and terms)		Incl in Policy Limit	
Electronic Data Processing Equipment*	\$	1,500,000	
Extra Expense*	\$	10,000,000	
Civil Authority		0 days, subj to \$2.5	М
OWN Additionty		and 2 mile maximum	
Equipment Breakdown / Boiler & Machinery	\$	Included	13
Earthquake Sprinkler Leakage	\$	Included	
Errors & Omissions*	\$	3,500,000	
Accounts Receivable*	\$	1,000,000	
Contingent Time Element*	\$	500,000	
No Cov for Earth Movement/Flood/Named Storm			
Valuable Papers*FINE ARTS:	\$	1,000,000	
Endomosaic Window at Grand Lodge*	\$	4,000,000	
Framed Mosaic Emile Norman at Grand Lodge*	\$	190,000	
Antique Windows- Acacia Creek & Stained Glass	Ψ	150,000	
Windows in Seminoff Chapel*	\$	500,000	
Stained Glass Window above the stairway at the	Ψ	300,000	
entrance of Masonic Homes*	\$	150,000	
Angel of Grief at Chapel of Chimes Cemetery	\$	125,000	
Total Fine Arts incl Paraphernalia (\$1M per occur	Ψ	120,000	
\$100,000 Maximum Any One Item)* Policy Limit	\$	6,000,000	
Too,oo maximam ray one tom, Toney Emit	Ψ	0,000,000	
Newly Acquired Real & Personal Prop. (90 Days)*	\$	2,500,000	
No cov for Earth Movement/Flood/Named Storm			
Demolition & Increased Cost of Construction*			
Undamaged portion due to building ordinance	\$	10,000,000	
Demolition due to building ordinance	\$	10,000,000	
Increased cost due to building ordinance	\$	10,000,000	
Rental Value	\$	20 000,000	
Terrorism		Declined	
Time Element Gross Earnings	\$	100,000,000	
Transit*	\$	1,000,000	
Sewer Back-up (GL/MH/AC/MCYF)	С	ombined w/annual	
		Agg Flood Limit	
Sewer Back-up (Halls)*	\$	100,000	
Outdoor Property	_		
Grand Lodge Properties	\$	1,000,000	
All other locations	\$	100,000	
Buildings and Additions Under Construction*	\$	1,500,000	
Soft Costs limited to \$1,000,000 within sublimit		00 000 000	
Earth Movement and Flood*	\$	20,000,000	
(GL-SF, MH, MHCY&F only)	Φ	2 500 000	
Miscellaneous Unnamed Locations No cov for Earth Movement/Flood/Named Storm	\$	3,500,000	
Deductibles			
Grand Lodge Properties	\$	100,000	
All other Locations	\$	25,000	
Time Element	Ψ	24 Hours	
Earth Movement and Flood		5% min \$100,000	
Earthquake Sprinkler Leakage		5 /5 Hill ψ 100,000	
Grand Lodge Properties	\$	100,000	
Halls	\$	25,000	
	Ψ	20,000	
Total Insured Values	\$	881,406,672	
Premium:	\$	1,603,886	plus taxe
TRIA Rejected			

^{*}Sub-limits are included and not in addition to the policy limit. Note that all limits and sublimits for halls are subject to the values reported, plus the

Dated: 5/7/2020

margin clause.

<u>Property Terrorism – Hiscox</u> <u>Lloyd's of London (Non-Admitted)</u>

Policy No. UTS2551103.20 Covers Grand Lodge/Masonic Homes/Acacia Creek/Hall Associations

Covers Grand Louge/Masonic Homes/Acac	ia Oi	eek/Hall Associations
Policy Limit	Φ.	405,000,000
Per Occurrence & Aggregate	Ф	125,000,000
Deductible	\$	25,000
Active Shooter and Malicious Attack Policy Limit. Deductible		1,000,000 occ /agg 0
Refer to policy for additional sublimits		
• •		
Premium:	\$	40,300 plus taxes
Total Insurable Values	\$	877,370,667

DIC (Earth Movement/Flood) - Acacia Creek Only

VICKO:

Underwriters at Lloyd's Policy N	lo. \	/H252000251
Policy Limit	\$	
Premium:Inspection CAT/Policy Fees		125,000 plus taxes 500
ARROWHEAD:		
25% General Security Indemnity Co. of AZ F	Pol	No. TR0001486-08066-20
50% Mercer Insurance Policy No		
25% Steadfast Insurance Policy I	No.	BPP9647063
Policy Limit	\$	
		\$ 10,000,000
Deductible	5%	per unit/min \$100,000
		\$100,000 Flood
		\$25,000 All Other Perils

75,000 plus taxes Premium: \$ Inspection CAT/Policy Fees\$ 600 TRIA Rejected

Business Automobile Travelers Indemnity Company of Connecticut Policy No. 810-1N478093-20-43-G Covers Grand Lodge/Masonic Homes/Acacia Creek/Hall Associations Combined Auto Liability Single Limit..... 1,000,000 Auto Medical Payment Each Person 5,000 \$ 1,000,000 Actual Cash Value Deductibles.... Comprehensive / Collision 1,000 Buses over 21 Passenger 2,500 Comp./Collision for Non-Owned/Hired 1,000 Number of Vehicles \$ 26 126,914 TRIA Not Applicable

Covers Grand Lodge & I	269-TIL Halls Only	
General Liability		-
General Aggregate	\$	2.000.000
Per Location Aggregate		2,000,000
Subject to Annual Policy Aggregate		15,000,000
Products/Completed Operations Aggregate		2,000,000
Each Occurrence	\$	1,000,000
iquor Liability included		
Personal & Advertising Injury	\$	1,000,000
Damage To Premises Rented To You	\$	1,000,000
Medical Expense		5,000
Abuse or Molestation	\$	1,000,000
Premium (Adjustable):	\$	353,998
mployee Benefits (Claims Made)*		
Each Employee	\$	1,000,000
Annual Aggregate	\$	2,000,000
Deductible	\$	0
Retroactive Date		7/1/2000
Premium:	\$	316
Employee Benefits Liability not applicable to halls	S	

Umbrella Liability Covers Grand Lodge and Hall Associations for General Liability Covers Grand Lodge/Masonic Homes/Acacia Creek/Hall Associations for Auto Covers Grand Lodge/Masonic Homes/Acacia Creek for E/L Travelers Property Casualty Company of America Policy No.: CUP-3N790535-20-43					
Each Occurrence \$ General Aggregate \$ Crisis Management Coverage \$ Self-Insured Retention \$		5,000,000 5,000,000 50,000 0			
Premium:\$		71,051			
Markel American Insurance Co. Policy No.: MKLM6MM300000119					
Each Occurrence	\$ \$	10,000,000 10,000,000			
Premium:	\$	66,660			
TRIA Purchased					

Workers' Compensation Travelers Property Casualty Company of America Policy No.: UB-2N050154-20-43-G Covers Grand Lodge					
Workers Compensation	\$	Statutory 1,000,000			
Deductible	\$	0			
Estimated Annual Payroll (Grand Lodge Only)	\$	10,709,937			
Estimated Annual Premium: TRIA Included	\$	43,238 includes surcharges			
Halls Associations <u>not</u> covered					

Workers' Compensation Travelers Property Casualty Company of America Policy No.: UB-1N590020-20-51-K Masonic Homes/Acacia Creek					
Workers Compensation Employers Liability Deductible (MH/AC Only) Maximum Loss Content		Statutory 1,000,000 250,000 1,625,000			
Estimated Annual Payroll	\$	27,178,159			
Estimated Annual Premium (Fixed Costs): TRIA Included	\$	252,849 includes surcharges			

Dated: 5/7/2020

Directors & Officers Liability incl. EPLI a	nd Crin	ne (Grand Lodge)
Federal Ins. Co Policy No. 8208-1		
Covers Grand Lodge, Masonic Homes, Acacia Cree		
Temple, California Masonic Foundation, Nob Hill Ma		
lodges	SOTILE OF	nter and an constituent
ioagos		
Directors & Officers Liability:		
Combined Maximum Aggregate D&O/EPLI	\$	3,000,000
D&O Limit of Liability / Agg. Incl Defense Costs	\$	3,000,000
Retention (Grand Lodge)		250,000
Retention (Individual Lodges)	\$	25,000
Pending/Prior Date:		Various
Employers Practices Liability:	\$	3,000,000
Limit of Liability / Aggregate		
Retention (Grand Lodge)	\$	250,000
Retention (Individual Lodges)		25,000
Pending/Prior Date		7/1/97
Crime:		
Forgery Coverage	\$	2,000,000
Premises Coverage	\$	2,000,000
Transit Coverage	\$	2,000,000
Computer Fraud/Funds Transfer Fraud	\$	2,000,000
Money Orders/Counterfeit Paper Currency	\$	2,000,000
Social Engineering	\$	50,000
Retention	\$	100,000
Premium:	\$	204,741

Capping of Limits with Halls policy 8208-1493

Employers Practices Liability: Limit of Liability / Aggregate	\$	1,000,000
Retention Retention LA, Orange, Ventura Counties Pending/Prior Date		75,000 250,000 8/1/05
Crime Premises Coverage Transit Coverage Computer Fraud/Funds Transfer Fraud Money Orders/Counterfeit Paper Currency Retention – Hall Associations.	\$ \$ \$	1,000,000 1,000,000 1,000,000 1,000,000 100,000
Premium:	\$	90,502

Dated: 5/7/2020

Capping of Limits w/Grand Lodge policy 8208-1512

Cyber Liability Grand Lodge, Masonic Homes, Acacia Creek Endurance American Specialty Insurance Company – Sompo Policy No.: PRO30001023701

Policy Aggregate Limit of Liability	\$ 5,000,000
Third Party Coverage:	
Media Liability	\$ 5,000,000
Privacy & Network Security Liability	5,000,000
Retention	\$ 25,000
First Party Coverage:	
Privacy & Network Security Breach Costs	\$ 5,000,000
Direct Business Interruption Loss	5,000,000
Contingent Business Interruption Loss	\$ 5,000,000
Digital Access Loss	\$ 5,000,000
Cyber Extortion Threat	\$ 5,000,000
PCI Fines and Penalties	5,000,000
Reward Payment Limit	\$ 50,000
Retention	\$ 25,000
Waiting Period Business Interruption	8 hours
Contingent Business Interruption	8 hours
Premium:	\$ 21,392
	plus taxes
TRIA Included	•
Coverage is not provided for Lodges and Halls	

Masons of California – TULIP Program Atlantic Specialty Insurance Company Policy No: General Liability: GL01391-11

General Liability Each Occurrence Limit: Products Competed Operations Aggregate Limit Personal & Advertising Injury Aggregate Limit Fire Damage (Any One Fire) Medical Expenses Limit. General Aggregate Limit	\$ \$ \$	1,000,000 1,000,000 1,000,000 50,000 Excluded None
Liquor Liability – Each Common Cause Liquor Liability – Each Declared Event		1,000,000 1,000,000
Premium: TRIA Included	\$	Paid by Lessors

Masons of California – TULIP Program Atlantic Specialty Insurance Company Policy No: Property: PF00622-10

Third Party Property Damage - Deductible Premium:	1,000
, , , ,	1,222
Third Party Property Damage	1,000,000

Masonic Homes – General Liability & Prof (Non-Admitted)			
(Non-Admitted)	essio	nal Liability	- Llovds
Policy No. B0509FINPH2000086		ims Made)	
Covers Masonic Homes	Only		
Professional Liability Per Claim Limit	\$	5,000,000	
Professional Liability in the Aggregate Annual Limit.	\$	5,000,000	
General Liability Per Claim Limit	\$	5,000,000	
General Liability in the Aggregate Limit	\$	5,000,000	
Products/Completed Ops. Aggregate Limit	\$	1,000,000	
Fire Damage Limit		100,000	
Medical Expense		Excluded	
Subject to an Overall Aggregate Limit of		5,000,000	
Self Insured Retention Each Medical Incident	\$	500,000	
Retroactive Date (Adult Homes)		7/1/2002	
Retroactive Date (Sexual Abuse & Childrens Hm PL)		71110555	
\$3M occurrence/\$5M aggregate		7/1/2003	
\$5M occurrence/\$5M aggregate		4/1/2009	
Retroactive Date (Childrens Hm GL)		4/1/2009	
Retroactive Date (Acacia Creek)		2/15/2010	
Sexual Abuse Coverage		Included	
Terrorism Rejected			
Masonic Homes – Excess General Liabilit Lloyds (Non-Admit		rofessional L	to to title .
Policy No. B0509FINPH200008	7 /Cla		<u>lability -</u>
		ims Made)	<u>-iability -</u>
Covers Masonic Homes		ims Made)	<u>liability -</u>
Covers Masonic Homes	Only		<u>liability -</u>
Covers Masonic Homes Per Claim Limit	Only \$	5,000,000	<u>Liability -</u>
Covers Masonic Homes Per Claim Limit	Only \$ \$	5,000,000 5,000,000	<u>Liability -</u>
Per Claim Limit	Only \$ \$	5,000,000 5,000,000 \$5M / \$5M	<u>-lability -</u>
Per Claim Limit	S \$ \$	5,000,000 5,000,000 \$5M / \$5M 500,000	Liability -
Per Claim Limit In the Annual Aggregate Limit Excess Of Excess of Self Insured Retention Sexual Abuse Coverage	S \$ \$	5,000,000 5,000,000 \$5M / \$5M 500,000 Included	Liability -
Per Claim Limit	S \$ \$	5,000,000 5,000,000 \$5M / \$5M 500,000	Liability -
Per Claim Limit	\$ \$ \$ <i>\$</i>	5,000,000 5,000,000 \$5 <i>M</i> / \$5 <i>M</i> 500,000 Included 4/1/11	plus taxes
Per Claim Limit	\$ \$ \$ <i>\$</i>	5,000,000 5,000,000 \$5 <i>M</i> / \$5 <i>M</i> 500,000 Included 4/1/11	
Per Claim Limit	\$ \$ \$ <i>\$</i>	5,000,000 5,000,000 \$5 <i>M</i> / \$5 <i>M</i> 500,000 Included 4/1/11	
Per Claim Limit	Only \$ \$ \$	5,000,000 5,000,000 \$5M / \$5M 500,000 Included 4/1/11 54,141	
Per Claim Limit	\$ \$ \$ \$ \$	5,000,000 5,000,000 \$5M / \$5M 500,000 Included 4/1/11 54,141	
Per Claim Limit	\$ \$ \$ \$	5,000,000 5,000,000 \$5M / \$5M 500,000 Included 4/1/11 54,141	
Per Claim Limit	\$ \$ \$ \$	5,000,000 5,000,000 \$5M / \$5M 500,000 Included 4/1/11 54,141	
Per Claim Limit	\$ \$ \$ abilit	5,000,000 5,000,000 \$5M / \$5M 500,000 Included 4/1/11 54,141 y - Lloyds dmitted)	
Per Claim Limit	\$ \$ \$ sabilit	5,000,000 5,000,000 \$5M / \$5M 500,000 Included 4/1/11 54,141 y - Lloyds dmitted)	
Per Claim Limit In the Annual Aggregate Limit Excess Of Excess of Self Insured Retention Sexual Abuse Coverage Retroactive Date (For Increased Limits)Additional retroactive dates as per primary Premium: Terrorism Rejected Masonic Homes – Terrorism Li Policy No.: UTS2543922.20(N	\$ \$ \$ sabilit	5,000,000 5,000,000 \$5M / \$5M 500,000 Included 4/1/11 54,141 y - Lloyds dmitted)	
Per Claim Limit In the Annual Aggregate Limit Excess Of Excess Of Self Insured Retention Sexual Abuse Coverage Retroactive Date (For Increased Limits) Additional retroactive dates as per primary Premium: Terrorism Rejected Masonic Homes - Terrorism Li Policy No.: UTS2543922.20(N Covers Masonic Homes Each occ & in the agg for all coverages combined Deductible	\$ \$ \$ sabilit	5,000,000 5,000,000 \$5M / \$5M 500,000 Included 4/1/11 54,141 y - Lloyds dmitted)	plus taxes
Covers Masonic Homes Per Claim Limit In the Annual Aggregate Limit Excess Of Excess of Self Insured Retention Sexual Abuse Coverage Retroactive Date (For Increased Limits) Additional retroactive dates as per primary Premium: Terrorism Rejected Masonic Homes - Terrorism Li Policy No.: UTS2543922.20(N Covers Masonic Homes Each occ & in the agg for all coverages combined	\$ \$ \$ sabilit	5,000,000 5,000,000 \$5M / \$5M 500,000 Included 4/1/11 54,141 y - Lloyds dmitted)	

MCYF - General Liability & Profe Lexington Ins. Co. (Non-A Policy No. 6796873 (PL Claims-Max	Admit de/GL	ted) . Occurrence	<u>e)</u>				
Covers Masonic Center for Youth 8	Famil	ies Only					
Professional Liability Each Medical Incident Limit Professional Liability Aggregate Limit	\$ \$ \$ \$	1,000,000 3,000,000 Included 1,000,000 3,000,000 1,000,000 1,000,000 50,000					
Deductible	φ	None					
Retroactive Date		10/1/2010					
Premium: Terrorism Included		22,000	plus taxes				
MCYF – Excess General Liability & Professional Liability Lexington Ins. Co. (Non-Admitted) Policy No. 6796874 Covers Masonic Center for Youth & Families Only							
Each Medical Incident/Occurrence:	\$	5,000,000					
General Aggregate Limit		5,000,000					
Excess Of	\$	1M / 3M					
Sexual Abuse Coverage	7	Included					
Premium:	\$	38,000	plus taxes				

Acacia Creek - General Liability & Profession	onal	Liability - Illin	nois Union
(Non-Admitted)			
Policy No. HPLG23639154010	(Clai	ims Made)	
Covers Acacia Creek O			
Destruction of the Destruction of the State	•	4 000 000	
Professional Liability Per Incident Limit	\$	1,000,000	
Professional Liability Aggregate Limit	\$ \$	3,000,000	
Abuse and Molestation SubLimit/Aggregate		1,000,000	
Liquor Liability – Each Common Cause/Agg	\$	1,000,000	
General Liability – Each Occurrence Limit	\$	1,000,000	
General Liability – General Aggregate	\$	3,000,000	
Products/Completed Ops. Aggregate	\$	1,000,000	
Personal/Advertising Limit	\$	1,000,000	
De desettete		05.000	
Deductible	\$	25,000	
Retroactive Date		2/15/2010	
Premium: TRIA Included	\$	76,655	plus taxes
Acacia Creek – Excess General Liability Illinois Union (Non-Adi			ability –
Policy No. XHLG23639166010			
Covers Acacia Creek O			
	_		
Each Loss Event		4,000,000	
Aggregate Limit		4,000,000	
Excess Of	\$	Underlying	
Abuse and Molestation		Included	
Premium: TRIA Included	\$	70,140	plus taxes

Dated: 5/7/2020

Builders Risk Policy – Lexington Insurance Co. Policy No. 020715748 Policy Term: 02/26/2018-09/26/2019 extended to 7/1/2020 New Construction at 1650 E Old Badillo Street, Covina, CA

Policy Limit	\$	26,296,000
Hard Costs		24,296,000 2,000,000
Transit	\$	5,000,000
Offsite Temporary Storage		10,000,000
Demolition and ICC	\$	5,000,000
Interior Water Damage	\$	26,296,000
Earth Movement and Flood	\$	10,000,000
Deductibles Physical Loss. Water Damage/Flood Delay in Completion Earth Movement	\$ \$	10,000 50,000 30 days 5% of values at time of loss Subject to min of \$250,000
Total Insured Values	\$	26,296,000
Revised Term Premium:	\$	101,038

OCIP General Liability – First Mercury Insurance Co

*Sub-limits are included and not in addition to the policy limit.

Policy No. 1335205
Policy Term: 12/27/2017-12/27/2021
Construction Project at 1650 E Old Badillo Street, Covina, CA

Each Occurrence	\$ \$ \$	2,000,000 1,000,000 4,000,000 4,000,000 50,000 Excluded
Deductible	\$	25,000
Premium (Includes TRIA)	\$	110,250
Covers Owner and all enrolled contractors.		

OCIP Lead Excess Liability – Everest National
Policy No. XC5EX00319171
Policy Term: 12/27/2017-12/27/2021
Construction Project at 1650 E Old Badillo Street, Covina, CA

Each Occurrence	\$ 20,000,000 20,000,000 20,000,000
Premium	\$ 93,153

Dated: 5/7/2020

OCIP 2nd Excess Liability – Great American Policy No. EXC2068855 Policy Term: 12/27/2017-12/27/2021 Construction Project at 1650 E Old Badillo Street, Covina, CA

Combined Single Limit Each Occ/Aggregate \$ 10,000,000

Excess of underlying Lead Excess Liability limits and excess of Primary General Liability limits

remium \$ 40,000

Masonic Homes of California Continuing Care Contract Annual Report Part 4



Report of Independent Auditors and Consolidated Financial Statements with Supplementary Information

Masonic Homes of California and Subsidiaries

October 31, 2020, with summarized comparative information for October 31, 2019



Table of Contents

REPORT OF INDEPENDENT AUDITORS	1
CONSOLIDATED FINANCIAL STATEMENTS	
Consolidated Statements of Financial Position	4
Consolidated Statements of Activities and Changes in Net Assets	5
Consolidated Statements of Cash Flows	6
Notes to Consolidated Financial Statements	8
SUPPLEMENTARY INFORMATION	
Consolidating Statements of Financial Position	40
Consolidating Statements of Activities and Changes in Net Assets	42
Consolidating Statements of Cash Flows	44
Supplemental Schedule of Supporting Services Expenses (Unaudited)	46



Report of Independent Auditors

To the Audit Committee

Masonic Homes of California and Subsidiaries

Report on Financial Statements

We have audited the accompanying consolidated financial statements of Masonic Homes of California and Subsidiaries (collectively, the "Organization"), which comprise the consolidated statements of financial position as of October 31, 2020, and the related consolidated statements of activities and changes in net assets and cash flows for the year then ended, and the related notes to the consolidated financial statements.

Management's Responsibility for the Financial Statements

Management is responsible for the preparation and fair presentation of these consolidated financial statements in accordance with accounting principles generally accepted in the United States of America; this includes the design, implementation, and maintenance of internal control relevant to the preparation and fair presentation of consolidated financial statements that are free from material misstatement, whether due to fraud or error.

Auditor's Responsibility

Our responsibility is to express an opinion on these consolidated financial statements based on our audit. We conducted our audit in accordance with auditing standards generally accepted in the United States of America. Those standards require that we plan and perform the audit to obtain reasonable assurance about whether the consolidated financial statements are free from material misstatement.

An audit involves performing procedures to obtain audit evidence about the amounts and disclosures in the consolidated financial statements. The procedures selected depend on the auditor's judgment, including the assessment of the risks of material misstatement of the consolidated financial statements, whether due to fraud or error. In making those risk assessments, the auditor considers internal control relevant to the entity's preparation and fair presentation of the consolidated financial statements in order to design audit procedures that are appropriate in the circumstances, but not for the purpose of expressing an opinion on the effectiveness of the entity's internal control. Accordingly, we express no such opinion. An audit also includes evaluating the appropriateness of accounting policies used and the reasonableness of significant accounting estimates made by management, as well as evaluating the overall presentation of the consolidated financial statements.

We believe that the audit evidence we have obtained is sufficient and appropriate to provide a basis for our audit opinion.

Opinion

In our opinion, the consolidated financial statements referred to above present fairly, in all material respects, the financial position of Masonic Homes of California and Subsidiaries as of October 31, 2020, and the results of their operations and their cash flows for the year then ended in accordance with accounting principles generally accepted in the United States of America.

Other Matters - Report on Summarized Comparative Information

We have previously audited the Organization's 2019 consolidated financial statements and we expressed an unmodified opinion on those audited consolidated financial statements in our report dated February 26, 2020. In our opinion, the summarized comparative information presented herein as of and for the year ended October 31, 2019, is consistent, in all material respects, with the audited consolidated financial statements, from which it has been derived.

Other Matters - Supplementary Information

Our audit was conducted for the purpose of forming an opinion on the consolidated financial statements as a whole. The financial information as of and for the years ended October 31, 2020 and 2019, included in the accompanying consolidating statements of financial position, consolidating statements of activities and changes in net assets, and consolidating statements of cash flows for the years ended October 31, 2020 and 2019, presented as supplementary information, is presented for purposes of additional analysis and is not a required part of the consolidated financial statements. Such information is the responsibility of management and was derived from, and relates directly to, the underlying accounting and other records used to prepare the consolidated financial statements. Such information has been subjected to the auditing procedures applied in the audit of the consolidated financial statements and certain additional procedures, including comparing and reconciling such information directly to the underlying accounting, and other records used to prepare the consolidated financial statements or to the consolidated financial statements themselves, and other additional procedures in accordance with auditing standards generally accepted in the United States of America. In our opinion, the information is fairly stated in all material respects in relation to the consolidated financial statements as a whole.

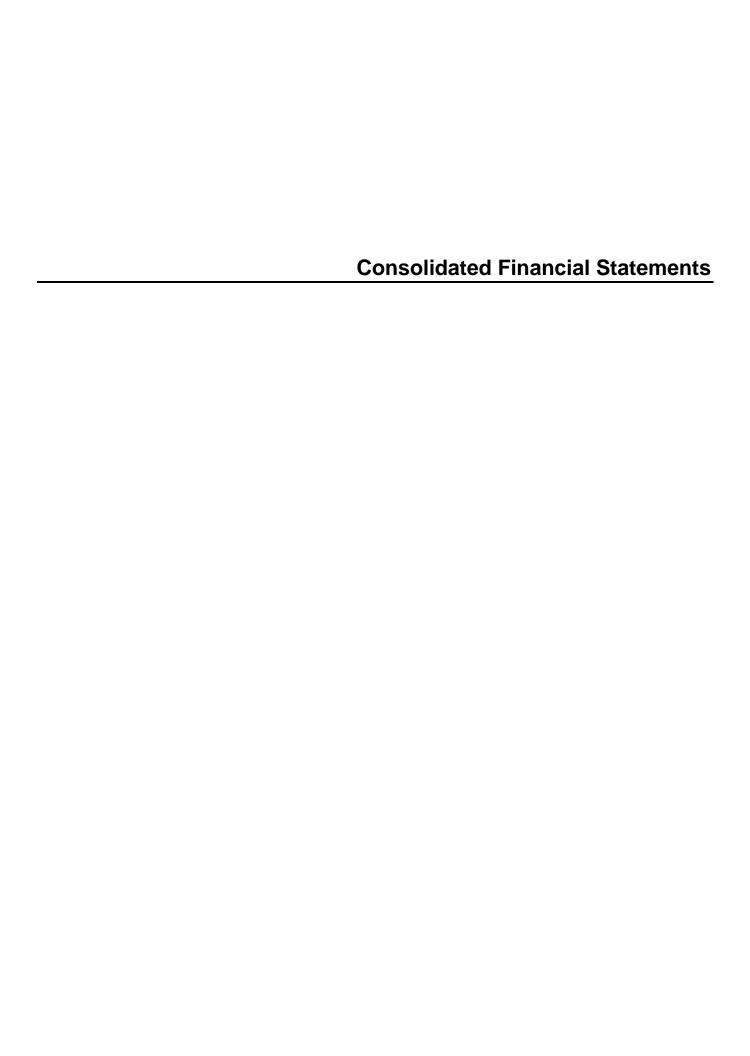
Other Matters - Other Information

Moss adams LCP

The summarized information as of and for the years ended October 31, 2020 and 2019, included in the accompanying supplemental schedule of supporting services expenses for the years ended October 31, 2020 and 2019, all presented as supplementary information, is presented for the purposes of additional analysis and is not a required part of the basic consolidated financial statements. Such information has not been subjected to the auditing procedures applied in the audit of the consolidated financial statements, and accordingly, we do not express an opinion or provide any assurance on it.

San Francisco, California

February 24, 2021



Masonic Homes of California and Subsidiaries Consolidated Statements of Financial Position October 31, 2020 (With Summarized Comparative Information as of October 31, 2019) (In Thousands)

		hout Donor estriction	With Donor Restrictions		C	2020 Consolidated		2019 Total omparative otals Only
Assets Current assets								
Cash and cash equivalents - unrestricted	\$	12,250	\$	_	\$	12,250	\$	12,087
Funds held for residents	Ψ	1,002	Ψ	_	Ψ	1,002	Ψ	860
Receivables, net		2,871		_		2,871		2.797
Prepaid expenses and other assets		4,233		_		4,233		941
Current portion of related party receivable		111		506		617		534
Assets held for sale		217		-		217		856
Total current assets		20,684		506		21,190		18,075
Investments, at fair value		758,261		160,277		918,538		971,492
Long-term portion of related party receivable		-		867		867		1,236
Property and equipment, net		200,978		-		200,978		161,112
Assets held in trusts		· -		12,011		12,011		12,843
Funds held for residents		373		-		373		403
Other assets		822		-		822		1,205
Total assets	\$	981,118	\$	173,661	\$	1,154,779	\$	1,166,366
Liabilities and net assets Current liabilities								
Accounts payable and accrued liabilities	\$	5,779	\$	-	\$	5,779	\$	2,772
Accrued payroll and benefits payable		3,382		-		3,382		2,622
Current portion of long term debt		55,362		-		55,362		5,359
Liability for funds held for residents, net		1,002		-		1,002		860
Related entities payable		4				4		32
Total current liabilities		65,529				65,529		11,645
Liability to beneficiaries of split-interest								
agreements		-		2,357		2,357		2,503
Long term debt, net		87,592		-		87,592		142,980
Liability for funds held for residents		373		-		373		403
Refundable advance fees		38,172		-		38,172		35,788
Deferred revenue from assigned assets		20,185		-		20,185		23,757
Total liabilities		211,851		2,357		214,208		217,076
Net assets		769,267		171,304		940,571		949,290
Total liabilities and net assets	\$	981,118	\$	173,661	\$	1,154,779	\$	1,166,366

Masonic Homes of California and Subsidiaries Consolidated Statements of Activities and Changes in Net Assets Year Ended October 31, 2020 (With Summarized Comparative Information for the Year Ended October 31, 2019) (In Thousands)

	Withou Restr	t Donor iction	With Donor Restriction		Year Ended October 31, 2020 Total		Year Ended October 31, 2019 Comparative Totals Only	
Public Support and Revenue								
Contributions	\$	17	\$ 420	\$	437	\$	2,750	
Bequests and memorials		1,614	5,463		7,077		4,317	
Amortization of deferred revenue from assigned assets		2,409	-		2,409		2,678	
Amount received from pensions assigned by resident		5,548	-		5,548		5,572	
Investment income		6,697	94		6,791		10,462	
Net realized gain (loss) on investments		2,289	(88)		2,201		24,192	
Net unrealized gain on equity investments		9,258	-		9,258		-	
Fee for service		9,808	-		9,808		9,524	
Health service revenue		7,084	-		7,084		6,973	
Other income		6,066	-		6,066		7,069	
Change in value of split-interest agreements		-	(691)		(691)		924	
Net assets released from restriction		5,159	 (5,159)		-			
Total public support and revenue		55,949	 39		55,988		74,461	
Expenses								
Program								
Operation of Acacia Creek and Masonic Homes (including interest expense of \$2,038 and								
\$3,199 in 2020 and 2019, respectively)		58,985	-		58,985		57,585	
Masonic Outreach Services		6,181	-		6,181		5,563	
Masonic Center for Youth and Families		4,099	-		4,099		3,976	
Scholarship		61			61_		114	
Total program expenses		69,326	 		69,326		67,238	
Supporting services								
Marketing		388	-		388		429	
Fundraising		952	-		952		990	
Administration/shared services		7,347	 -		7,347		7,121	
Total supporting services expenses		8,687	 -		8,687		8,540	
Total expenses		78,013	 -		78,013		75,778	
(Deficit) excess of revenues over expenses								
before other changes in net assets		(22,064)	39		(22,025)		(1,317)	
Net unrealized gain on investments		12,834	 472		13,306		53,028	
Change in net assets		(9,230)	511		(8,719)		51,711	
Net assets at beginning of year		778,497	 170,793		949,290		897,579	
Net assets at end of year	\$	769,267	\$ 171,304	\$	940,571	\$	949,290	

Masonic Homes of California and Subsidiaries Consolidated Statements of Cash Flows Years Ended October 31, 2020 and 2019 (In Thousands)

		ar Ended er 31, 2020	Year Ended October 31, 201		
Cash flows from operating activities	_		_		
Contributions and bequests received	\$	6,530	\$	6,457	
Net proceeds from assigned assets		24		2,513	
Amounts received from pension assigned assets		5,548		5,572	
Net proceeds from sale of resident assets		639		585	
Investment income received		6,791		10,461	
Fee for service		9,808		9,524	
Health service revenue		7,168		7,043	
Royalty and other income		4,917		5,712	
Cash paid for expenses		(68,915)		(70,182)	
Net proceeds from split-interest agreements, charitable gift annuity and pooled income fund		(13)		472	
Net cash used in operating activities		(27,503)		(21,843)	
Cash flows from investing activities					
Net proceeds from sales of investments		136,212		156,236	
Purchase of investments		(58,475)		(106,638)	
Purchase of property and equipment		(47,960)		(18,471)	
Net cash provided by investing activities		29,777		31,127	
Cash flows from financing activities					
Cash received from residents subject to refund		4,926		4,364	
Deposits refunded to residents		(2,542)		(3,657)	
Contributions restricted for long term investments		982		608	
Funds held for residents		36		(4)	
Changes in other assets		(42)		(21)	
Loan principal installment payment		(5,359)		(5,218)	
Net cash used in financing activities		(1,999)		(3,928)	
Net increase in cash, cash equivalents, and restricted cash		275		5,356	
Cash, cash equivalents, and restricted cash beginning of year		13,350		7,994	
Cash, cash equivalents, and restricted cash end of year	\$	13,625	\$	13,350	
Supplemental cash flow information					
Interest paid	\$	2,038	\$	3,199	

Masonic Homes of California and Subsidiaries Consolidated Statements of Cash Flows (continued) Years Ended October 31, 2020 and 2019 (In Thousands)

		ar Ended	Year Ended		
	Octob	er 31, 2020	Octob	er 31, 2019	
Reconciliation of change in net assets to					
net cash used in operating activities					
Change in net assets	\$	(8,719)	\$	51,711	
Adjustment to reconcile change in net assets to net cash					
used in operating activities					
Depreciation		8,138		8,181	
Amortization of deferred revenue		(2,409)		(2,678)	
Amortization due to death and withdrawals		(1,187)		(1,868)	
Realized and unrealized gains on investments		(24,737)		(77,222)	
Contributions restricted for long term investments		(982)		(608)	
Changes in assets and liabilities					
Receivables		(74)		222	
Prepaid expenses and other assets		(2,971)		(134)	
Related entities receivable and payable		253		(1,891)	
Assets held for sale		638		584	
Assets held in trust		834		(263)	
Funds held for residents		76		192	
Accounts payable and accrued liabilities		3,765		(486)	
Liability to beneficiaries of split interest agreements		(152)		(96)	
Deferred revenue from assigned assets, net		24		2,513	
Net cash used in operating activities	\$	(27,503)	\$	(21,843)	

NOTE 1 - SUMMARY OF SIGNIFICANT ACCOUNTING POLICIES

History and organization – Masonic Homes of California ("Masonic Homes"), a California not-for-profit corporation, operates a home for adults in Union City, California, and a home for adults in Covina, California. Masonic Homes is supported by The Grand Lodge of Free and Accepted Masons of the State of California (the "Grand Lodge") and members of the Masonic Fraternity in California.

Masonic Homes is the sole member of Acacia Creek, A Masonic Senior Living Community at Union City ("Acacia Creek – UC"). Masonic Homes and Acacia Creek – UC, serve the housing needs of the elderly with independent, assisted living, memory care, and skilled nursing.

Masonic Homes is subject to statutory reserve requirements. As of October 31, 2020, Masonic Homes' reserves, as calculated in accordance with Continuing Care Contract Statutes of the California Health and Safety Code, were in excess of such requirements.

Principles of consolidation – The consolidated financial statements include the accounts of Masonic Homes of California and Acacia Creek – UC (collectively, the "Organization"). All significant inter-company accounts and transactions have been eliminated.

Comparative information – The consolidated financial statements include certain prior year summarized comparative information in total but not by net asset class. Such information does not include sufficient detail to constitute a presentation in conformity with accounting principles generally accepted in the United States of America. Accordingly, such information should be read in conjunction with the Organization's consolidated financial statements as of and for the year ended October 31, 2019, from which the summarized information was derived.

Net asset classifications – The accompanying consolidated financial statements have been prepared in accordance with accounting principles generally accepted in the United States of America. Net assets, revenues, expenses, gains, and losses are classified based on the existence or absence of donor-imposed restrictions. Accordingly, net assets of the Organization and changes therein are classified and reported as follows:

Without donor restriction – without donor restriction net assets represent resources that are not subject to donor-imposed restrictions and are available to support Masonic Homes' activities. The Board of Trustees has designated certain net assets without donor restrictions as operating reserves, capital replacement and development reserves, uninsured risk reserves, and strategic initiative reserves. As of October 31, 2020, and 2019, board-designated reserve funds consisted of the following:

	2	020	2019		
	(In Thousands)				
Operating reserve fund	\$	7,884	\$	4,297	
Capital reserve fund		6,963		11,906	
Uninsured risk fund		14,404		14,460	
Strategic reserve fund		1,014		970	
Advance care reserve fund		1,792			
Total board designated net assets	\$	32,057	\$	31,633	

With Donor Restriction – with Donor restriction net assets represent contributions to be held in perpetuity as directed by the donor and contributions that are limited as to use in accordance with donor-imposed stipulations. These stipulations may expire with time or may be satisfied by the actions of the Organization according to the intention of the donor. Upon satisfaction of such stipulations, the associated net assets are released and reported as without donor restriction. If a restriction is fulfilled in the same fiscal year in which the contribution was received, the contribution is reported as with donor restriction support and net assets are released from restrictions in that period.

Use of estimates – The preparation of the consolidated financial statements in conformity with accounting principles generally accepted in the United States of America requires management to make estimates and assumptions. Estimates included in these consolidated financial statements relate to fair market value of investments, liability to beneficiaries of split-interest agreements in various charitable remainder trusts, fair market value of real and personal property assigned by residents at the date they are assigned, the useful lives of property and equipment, and allocations of functional expenses. These estimates and assumptions affect the reported amounts of assets and liabilities, disclosure of contingent assets and liabilities at the date of the consolidated financial statements, and the reported amounts of revenues and expenses during the reporting period. Actual results could differ from those estimates.

Fair value of financial instruments – The carrying amounts reported in the accompanying consolidated statements of financial position for cash and cash equivalents, accounts receivable, accounts payable, accrued liabilities, and related entities receivables and payables approximate fair value due to their short-term nature. Discussion on the fair value of financial instruments is included in Note 4.

Fair valuation process – The Organization determines fair value measurement policies and procedures for assets and liabilities under the supervision of the Investment Committee. These policies and procedures are reassessed annually to determine if the current valuation techniques are still appropriate. A variety of qualitative factors are used to subjectively determine the most appropriate valuation methodologies. Methodologies are consistent with the market, income, and cost approaches. Unobservable inputs used in fair value measurements are evaluated and adjusted on an annual basis, or as necessary based on current market conditions and other third-party information. In determining the reasonableness of the methodology, Masonic Homes evaluates a variety of factors that include a review of existing agreements, economic conditions, industry, and market developments. Certain unobservable inputs are assessed through review of contract terms while others are substantiated utilizing available market data, including, but not limited to, market comparable, qualified opinions, and discount rates and mortality tables for split-interest agreements.

Cash, cash equivalents, and restricted cash – Cash and cash equivalents consist of highly liquid investments with original maturities of three months or less at the time of purchase, with the exception of cash and cash equivalents held in the endowment fund as investments, the use of which is restricted.

Funds held for residents include residents' accounts at Union City, Covina, and Acacia Creek – UC, which comprise of (a) deposits made by residents for a unit in Acacia Creek – UC (b) unexpended portions of monthly allowances made to residents, or (c) other income earned by residents. A corresponding liability related to deposits, and the unexpended portion of monthly allowances is included reported as liability for funds held for residents (Note 2).

Cash and cash equivalents, and restricted cash consisted of the following as of October 31:

	<u> </u>	2020	2019		
	(In Th	(In Thousand			
Operating cash	\$	2,986	\$	1,572	
Money market		9,264		10,515	
Funds held for residents		1,375		1,263	
Total cash, cash equivalents, and restricted cash	\$	13,625	\$	13,350	

During 2020, the Organization adopted the Financial Accounting Standards Board (FASB) issued Accounting Standards Update (ASU) No. 2016-18, *Statement of Cash Flows (Topic 230)*, which requires the statement of cash flows to explain the change during the period in the total cash, cash equivalents, and amounts generally described as restricted cash or restricted cash equivalents. This pronouncement is effective for fiscal years beginning after December 15, 2018, with early adoption permitted. Due to the adoption of ASU 2016-18 the Organization adjusted the consolidated statements of cash flows to include the change in cash, cash equivalents, and restricted cash.

Receivables, net – The Organization receives payment for health services from residents, insurance companies, Medicare, Medi-Cal, HMOs, and other third-party payors. As a result, the Organization is exposed to certain credit risks. The Organization manages its risk by regularly reviewing its accounts receivable and, on a periodic basis, evaluates its accounts receivable and establishes an allowance for uncollectible accounts, based on a history of past write-offs and collections. Past-due status is based upon the date of services provided. Uncollectible receivables are charged off when deemed uncollectible. Recoveries from previously charged-off accounts are recorded when received.

Prepaid expenses - Prepaid expenses consist primarily of insurance premium prepayments.

Related party receivable – As a part of the California Masonic Foundation fundraising campaign, the Organization has a grant receivable for the amounts designated by the grantors for the benefit of the Organization. The total receivable balance was \$1,484,000 and \$1,770,000 as of October 31, 2020 and 2019, respectively.

Assets held for sale – Assets held for sale consist primarily of tangible property received from residents, including residential real estate that is held for sale. Assets are recorded at 80% to 90% of estimated fair market value on the date of assignment with the intention of liquidating within 180 days.

Investments – Investments in fixed income and equity securities are stated at estimated fair market values based on quoted market prices. Investments received through gifts are recorded at estimated fair market values at the dates of donation. The fair value of alternative investments is recorded at the investment manager's Net Asset Value ("NAV"), as the managers have the greatest insight into the investments of their funds and the related industry, and have the appropriate expertise to determine the NAV. The Organization assesses the NAV and takes into consideration events such as suspended redemptions, restructuring, secondary sales, and investor defaults to determine if an adjustment is necessary. Additionally, asset holdings are reviewed within the investment manager's audited consolidated financial statements as well as interim consolidated financial statements and fund manager communications, for the purposes of assessing valuation. Unrealized gains or losses that result from market fluctuations are recorded in the period in which such fluctuations occur. Realized gains or losses resulting from sales or maturities of securities are calculated on a cost basis.

Property and equipment – Property and equipment are carried at cost. Purchases of property and equipment amounting to \$1,000 and above are capitalized and depreciated using the straight-line method over the following estimated useful lives:

Buildings and improvements5 to 50 yearsEquipment3 to 35 yearsFuniture and fixtures5 to 20 yearsVehicles3 to 4 years

The Organization evaluates prominent events or changes in circumstances affecting capital assets to determine whether impairment of a capital asset has occurred. Measurement of the amount of impairment may be based on market values of similar assets or estimates of future discounted cash flows resulting from use and ultimate disposition of the assets. No asset impairment was recognized during the years ended October 31, 2020 and 2019.

Assets held in trusts – Assets held in trusts represent the assets used to satisfy the liability to beneficiaries of split-interest agreements. When a donor establishes a split-interest agreement where Masonic Homes is the trustee, the lump sum received by the donor is invested separately (Note 6).

Professional liability insurance – Masonic Homes insures for professional liability claims under an "occurrence policy." The policy covers all occurrences that happen during the policy term up to \$5,000,000, subject to a \$500,000 self-insured retention. Should this policy not be renewed or replaced with equivalent insurance, claims made outside of the policy period may be uninsured. Management's intention is to continue insuring for professional liability exposures at all times. Management is not aware of any pending claims that exceed the coverage limitations provided by the policy. Management is of the opinion that the impact, if any, of unknown claims is immaterial and any settlement would not have a material adverse effect on the Organization's financial position. Management's estimate of the Organization's liability for expected losses is based on historical claims experience. At this time there are no accruals for liability included in accounts payable and accrued liabilities, nor are any insurance receivables recorded in the consolidated financial statements of the Organization.

Workers' compensation insurance – The Organization insures for workers' compensation claims under an "occurrence policy" in compliance with the Workers' Compensation Law of the State of California. The policy covers all occurrences that happen during the policy term up to \$1,000,000, subject to a \$250,000 deductible per occurrence. Under California Law workers' compensation coverage must be carried by all employers, therefore, if this policy was not renewed, replacement coverage would need to be secured. There are no accruals for unreported claims accounts payable and accrued liabilities in the consolidated financial statements of the Organization. Under the program, the Organization pays its claims and costs falling under the \$250,000 deductible as incurred, and no accruals have been made nor reserves established in the consolidated financial statements of the Organization for any open claims that have not reached the \$250,000 deductible threshold. The Organization pays for claims and increases in reserves held by the insurance company on a quarterly basis, regardless of the policy year the claim was filed. Management is of the opinion that the impact, if any, of unreported claims or open claims is immaterial and would not have an adverse impact on the Organization's financial position.

Liability to beneficiaries of split-interest agreements

Deferred revenue from pooled income fund – Deferred revenue from pooled income fund represents the discount for future investment earnings on Masonic Homes' remainder interest in the Masonic Homes Pooled Income Fund (the "Pooled Income Fund") (Note 6). Masonic Homes has determined the amount deferred using the tax deduction methodology from Internal Revenue Service ("IRS") Publication 1457 tables, and a discount rate of 3.955% and 2.716% as of October 31, 2020 and 2019, respectively. Deferred revenue from the Pooled Income Fund included in liability to beneficiaries of split-interest agreements in the consolidated statements of financial position was \$261,000 and \$218,000 as of October 31, 2020 and 2019, respectively.

Liability to beneficiaries of charitable remainder trusts – Liability to beneficiaries of charitable remainder trusts represents the income beneficiaries' interest in various charitable remainder trusts of which Masonic Homes is the trustee (Note 6). The liability is calculated as the present value of the estimated future cash flows to be distributed to the income beneficiaries over their expected lives. Masonic Homes has determined the amount of the liability using the tax deduction methodology from IRS Publication 1457, Table S, or IRS Publication 1458, Table D, as applicable, and using a discount rate of 6.00% as of October 31, 2020 and 2019. Liabilities to beneficiaries of charitable remainder trusts included in liabilities to beneficiaries in the consolidated statements of financial position were \$1,642,000 and \$1,819,000 as of October 31, 2020 and 2019, respectively.

Other liabilities to beneficiaries of split-interest arrangements – Other liabilities to beneficiaries of split-interest agreements include charitable reminder trusts and other gift annuities for which the Organization is obligated. These arrangements included in liabilities to beneficiaries in the consolidated statements of financial position were \$454,000 and \$466,000 as of October 31, 2020 and 2019, respectively.

Obligation to provide future services to current residents – The Organization is required to accrue a liability in the consolidated financial statements to cover future services to current residents if deferred residency fees and future anticipated income are not sufficient to cover these costs. The interest rate used to estimate this liability was 3% to 4% as of October 31, 2020 and 2019, respectively. Management has determined that no such accrual is required in the accompanying consolidated financial statements.

Revenue recognition

Masonic Homes

Residency fees – The adult residents who enter Masonic Homes are required by a life-care agreement to assign 75% of their assets to Masonic Homes in exchange for continuing care for the remainder of their lives. In the event that a continuing care contract is canceled by the resident through withdrawal within the first 90 days of residency, the resident is entitled to a pro-rata refund of all his or her assigned assets. As of October 31, 2020, and 2019, deferred revenues from assigned assets subject to refund, were \$0 and \$77,000, respectively. The remaining portion is amortized over the life of the resident and is included in deferred revenue.

The fair-market value of real and personal property assigned to Masonic Homes by residents entering into a continuing care contract is deferred and amortized over the actuarially determined individual or joint and last survivor life expectancy (using the straight-line method), with any unamortized balance recognized as income upon death of the individual or last survivor.

Health service revenue – Masonic Homes – Health service revenues are recognized in the month in which services are provided and collectability is reasonably assured. In addition, health service revenue is presented net of third-party rate adjustments. Other revenue is recognized as the related services are provided and includes guest services income, catering income, and other miscellaneous income.

Masonic Homes provides health care services primarily to residents of its communities. Laws and regulations governing Medicare and Medi-Cal programs are complex and subject to interpretation. Masonic Homes believes that it is in compliance with all applicable laws and regulations and is not aware of any pending or threatened investigations involving allegations of potential wrongdoing. While no such regulatory inquiries have been made, compliance with such laws and regulations can be subject to future government review and interpretation as well as significant regulatory action, including fines, penalties, and exclusion from the Medicare and Medi-Cal programs.

Fee for service revenue – Masonic Homes – Financially qualified adult residents may enter Masonic Homes by paying a monthly rental fee; such amounts vary with an option to pay an entrance fee. In the event of withdrawal, residents are refunded entrance fees ratably over the first 36 or 60 months.

Assigned retirement benefits – Resident retirement benefits that are assigned to Masonic Homes are recognized when received. These amounts are generally received in the form of annuity payments.

Acacia Creek - UC

Entrance fees – Acacia Creek – UC – The adult residents who enter and sign a Residence and Care Agreement are allowed a 90-day trial period during which the resident may leave the community at their discretion and receive, upon written notice, a refund of all fees less a reasonable processing fee and fees for the value of services rendered during occupancy. The majority of the adult resident entrance fees are refundable ranging from 50% to 100% upon the resident's death or termination of the agreement. Acacia Creek – UC is required to refund the entrance fees when the unit is re-sold. As of October 31, 2020, and 2019, entrance fees subject to refund were \$44,652,000 and \$42,268,000, respectively. The nonrefundable portion is amortized over the life of the resident and is included in deferred revenue.

Fee for service revenue – Acacia Creek – UC – Acacia Creek – UC offers a variety of living accommodations, fine amenities, a comprehensive Wellness Program, and several types of support and health care. Residents pay 1) a monthly fee, which varies according to the size and type of apartment selected and by the level of care needed, and 2) fees for optional services, if applicable.

Contributions – The Organization records contributions and unconditional promises to give in the period they are received in accordance with Accounting Standards Codification ("ASC") 958-605, *Revenue Recognition*. All contributions are available for unrestricted use unless specifically restricted by the donor. Conditional promises to give are recognized when the conditions on which they depend are substantially met. Unconditional promises to give due in the next year are recorded at their net realizable value. Unconditional promises to give due in subsequent years are reported at the present value of their net realizable value, using risk-free interest rates applicable to the years in which the promises are to be received.

Recognition of donor-restricted contributions – Donor-restricted support is reported as an increase in net assets with donor restrictions, depending on the nature of the restriction. When a restriction expires, net assets with donor restrictions are reclassified to net assets without donor restrictions.

Performance indicator – "(Deficit) excess of revenues over expenses" in net assets without donor restrictions as reflected in the accompanying consolidated statements of activities and changes in net assets is the performance indicator. Changes in net assets without donor restrictions, which are excluded from excess (deficit) of revenues over expenses, consistent with industry practice, includes unrealized gains and losses on investments.

Concentration of credit risk – Financial instruments potentially subjecting the Organization to concentrations of credit risk consist primarily of bank demand deposits in excess of Federal Deposit Insurance Corporation insurance thresholds, cash held in money market accounts in excess of the amounts insured by the U.S. Treasury insurance for money market funds, and various debt and equity investments in excess of Securities Investor Protection Corporation insurance. Demand deposits are placed with a local financial institution, and management has not experienced any loss related to these demand deposits in the past. Investment securities are exposed to various risks, such as interest rate, market, and credit risk. It is at least reasonably possible, given the level of risk associated with investment securities, that changes in the near term could materially affect the amount reported in the consolidated financial statements. The risk associated with the investments is mitigated through diversification.

Tax-exempt status – Masonic Homes and Acacia Creek – UC are not-for-profit corporations as described in Section 501(c)(3) of the Internal Revenue Code and Section 23701(d) of California Revenue and Taxation Code and have been granted tax-exempt status by the IRS and the California Franchise Tax Board. Accordingly, no provision for income taxes is included in the consolidated financial statements.

New accounting pronouncements – During 2020, the Organization adopted the FASB issued ASU No. 2016-01, Recognition and Measurement of Financial Assets and Financial Liabilities, Financial Instruments – Overall (Subtopic 825-10). The standard requires entities to measure equity investments that are not accounted for under the equity method or do not result in consolidation to be recorded at fair value and recognize any changes in fair value in the performance indicator. The new standard was adopted by the Organization on November 1, 2019. The standard requires the use of the cumulative effect transition method, except for equity securities without readily determinable fair values, for which the standard requires the application of the prospective transition method. As a result, unrealized gains of \$9,258,000 for the year end October 31, 2020 are presented within (deficit) excess of revenues over expenses; had the standard been comparative, unrealized gains of \$33,542,000 would have been presented within (deficit) excess of revenues over expenses for the year ended October 31, 2019. Management determined no cumulative effect adjustment was necessary.

During 2020, the Organization adopted the FASB issued ASU No. 2016-15, Classification of Certain Cash Receipts and Cash Payments (Topic 230), which provides guidance on eight specific cash flow issues including: debt repayment or debt extinguishment costs, settlement of zero-coupon debt instruments or other debt instruments with coupon interest rates that are insignificant in relation to the effective interest rate of the borrowing, contingent consideration payments made after a business combination, proceeds from settlement of insurance claims, proceeds from the settlement of corporate-owned life insurance policies, distributions received from equity method investees, beneficial interests in securitization transactions, and separately identifiable cash flows and application of the predominance principle. The pronouncement is effective for fiscal years beginning after December 15, 2018. The adoption did not have a material impact on the Organization's consolidated financial statements.

During 2020, the Organization adopted FASB issued ASU No. 2018-08 *Not-for-Profit Entities: Clarifying the Scope* and the Accounting Guidance for Contributions Received and Contributions Made, to provide clarifying guidance on accounting for the grants and contracts of nonprofit organizations as they relate to the new revenue standard, and aims to minimize diversity in the classification of grants and contracts that exists under current guidance. This pronouncement is effective for fiscal years beginning after December 15, 2018. The adoption did not have a material impact on the Organization's consolidated financial statements.

In 2014, FASB issued ASU 2014-09, Revenue from Contracts with Customers (Topic 606), to allow an entity to recognize revenue to depict the transfer of promised goods or services to customers in an amount that reflects the consideration to which the entity expects to be entitled in exchange for those goods or services. This pronouncement is effective for fiscal years beginning after December 15, 2019. Management is currently evaluating the impact of adoption on the consolidated financial statements which will be effective for the Organization for fiscal year 2021.

2020

2010

In 2016, the FASB issued ASU No. 2016-02, *Leases (Topic 842)*, which simplifies the presentation of leases by recognizing lease assets and lease liabilities on the balance sheet and disclosing key information about leasing arrangements. This pronouncement is effective for fiscal years beginning after December 15, 2020. Management is currently evaluating the impact of adoption on the consolidated financial statements which will be effective for the Organization for fiscal year 2022.

In 2018, the FASB issued ASU No. 2018-13 Fair Value Measurement (Topic 820): Disclosure Framework – Changes to the Disclosure Requirements for Fair Value Measurement, to modify the disclosure requirements on fair value measurements in Topic 820, Fair Value Measurement, including consideration of costs and benefits. This pronouncement is effective for fiscal years beginning after December 15, 2019. Management is currently evaluating the impact of adoption on the consolidated financial statements which will be effective for the Organization for fiscal year 2021.

In 2020, the FASB issued ASU No. 2020-04, Reference Rate Reform (Topic 848): Facilitation of the Effects of Reference Rate Reform on Financial Reporting, to provide guidance and ease potential burden in accounting for (or recognizing the effects of) reference rate reform on financial report stemming from the cessation of the London Interbank Offered Rate (LIBOR). Management is currently evaluating the impact of adoption on the consolidated financial statements which will be effective for the Organization for fiscal year 2021.

NOTE 2 – FUNDS HELD FOR RESIDENTS

Funds held for residents consisted of the following as of October 31:

		2020	2019	
	(In Thousands)			ousands)
Acacia Creek - UC	\$	373	\$	403
Masonic Homes Union City		238		153
Masonic Homes Covina		764		707
Total funds held for residents	\$	1,375	\$	1,263

NOTE 3 - INVESTMENTS

Investments are presented at fair value and consist of corporate stocks, fixed income securities, and institutional mutual funds that invest primarily in diversified portfolios of fixed income securities, corporate stocks, and real estate.

Investments consisted of the following as of October 31:

		2020	2019		
	(In T	housands)	(In	Thousands)	
Corporate stocks	\$	226,092	\$	224,435	
Equity mutual funds		325,576		337,485	
Alternative investments		141,610		153,916	
Fixed income mutual funds		199,635		189,195	
Private markets		25,625		15,424	
Treasury notes		-		51,037	
Total investments	\$	918,538	\$	971,492	

Corporate stocks – These are U.S. equity, non-U.S. equity, global equity, and emerging market equity stocks. The fund seeks stocks that must yield at least 1% value, with low relative valuation, and with a fundamental catalyst (improve earnings, cost structure). A sell decision focuses on the changes or a decline in the three factors.

Equity mutual funds – These funds are comprised of both U.S. and Global Mutual Funds. The Organization's investment policy states the Organization believes the capital markets are "mean-reverting" by nature. Therefore, it adheres to long-term asset allocation strategies and periodic, regular rebalancing. The Organization believes market timing is ineffective as a long-term investment strategy and will remain fully invested in all long-term mandates.

Alternative investments – These funds are comprised of Credit Long/Short, Real Estate, hedge funds, and Opportunistic Futures. The Organization's investment policy states that the Organization believes the capital markets are "mean-reverting" by nature. Therefore, it adheres to long-term asset allocation strategies and periodic, regular rebalancing. The Organization believes market timing is ineffective as a long-term investment strategy and will remain fully invested in all long-term mandates.

Fixed income mutual funds – This is a PIMCO All Asset All Authority Fund. The fund seeks long-term real returns. The fund invests in actively managed PIMCO mutual funds, including developed and emerging bonds and stocks, real estate, commodities, and absolute-return oriented strategies.

Private markets – The Organization is working with their investment manager on a discretionary basis to build out a private markets portfolio. The investments represent a diversified range of strategies focused on numerous geographies and sectors.

Treasury notes – This is a marketable U.S. government debt security issued on November 28, 2017, with a coupon rate of 2.125% and has a maturity date on August 15, 2021.

Alternative investments are less liquid than the Organization's other investments. The following table summarizes these investments by investment strategy type at October 31:

			2020			2019		
		(In T	Thousands)		(In T	housands)		
	Number			Number				
Alternative investment strategy	of funds			of funds				
Real estate investment trust	1	\$	16,580	1	\$	18,722		
Global Macro (caxton)	1		19,439	1		20,180		
Credit Long / Short (caspian)	1		26,852	1		25,849		
Opportunistic (bravo ii)	1		12,400	1		20,148		
EM Macro (broad reach)	1		18,622	1		20,832		
European L/S Equity (engadine)	-		-	1		23,587		
Structured Credit (400 capital)	1		24,261	1		24,598		
Institutional Equities (renaissance)	1		23,456	-				
Total alternative investments	7	\$	141,610	7	\$	153,916		

The following table shows the gross unrealized losses and fair value of investments with unrealized losses that are not deemed to be other-than-temporarily impaired, aggregated by investment category, and length of time that individual securities have been in a continuous unrealized loss position, at October 31, 2020 and 2019:

						20)20						
	(In Thousands)												
		Less than	12 mon	ths		12 months	or grea	ater		To	tal		
		Unrealized Unrealized				nrealized			Ur	realized			
	Fa	ir Value		osses	Fa	ir Value		Losses	F	air Value	Losses		
Fixed Income Mutual Funds	\$	-	\$	-	\$	53,507	\$	(13,252)	\$	53,507	\$	(13,252)	
Equity Mutual Funds		44,052		(325)		11,541		(10,086)		55,593		(10,411)	
Alternative investments		42,078		(2,217)		12,400		(4,632)		54,478		(6,849)	
Total temporarily impaired investments	\$	86,130	\$	(2,542)	\$	77,448	\$	(27,970)	\$	163,578	\$	(30,512)	
						20)19						
						(In Tho	usands)					
		Less than	12 mon	ths		12 months	or grea	ater	Total				
			Un	realized			Uı	nrealized			Ur	realized	
	Fa	Fair Value		Losses		Fair Value		Losses	F	air Value		Losses	
Fixed Income Mutual Funds	\$	-	\$	-	\$	56,369	\$	(8,000)	\$	56,369	\$	(8,000)	
Equity Mutual Funds		-		-		71,095		(8,724)		71,095		(8,724)	
Alternative investments		-		-		43,735		(6,796)		43,735		(6,796)	
Total temporarily impaired investments	\$	-	\$	-	\$	171,199	\$	(23,520)	\$	171,199	\$	(23,520)	

The fair market value of these investments has declined due to a number of reasons, including changes in interest rates, changes in economic conditions, and changes in market outlook for various industries, among others. The securities disclosed above have not met the criteria for recognition of other-than-temporary impairment under management's policy of evaluating securities for impairment. This review considers the severity and duration of the decline in market value, the volatility of the security's market price, third-party analyst reports, credit rating changes, and regulatory or legal action changes, among other factors. Once a decline in fair value is determined to be other than temporary, an impairment charge is recorded to investment income (loss) and a new cost basis in the investment is established. For the years ended October 31, 2020 and 2019, no securities were determined to be other-than-temporarily impaired.

NOTE 4 - FAIR VALUE OF ASSETS AND LIABILITIES

Fair value is defined as the price that would be received to sell an asset or paid to transfer a liability in an orderly transaction between market participants at the measurement date. ASC 820 also establishes a fair value hierarchy which requires an entity to maximize the use of observable inputs and minimize the use of unobservable inputs when measuring fair value. The standard describes three levels of inputs that may be used to measure fair value:

- **Level 1** Quoted prices in active markets for identical assets or liabilities.
- **Level 2** Observable inputs other than Level 1 prices, such as quoted prices for similar assets or liabilities; quoted prices in markets that are not active; or other inputs that are observable or can be corroborated by observable market data for substantially the full term of the assets or liabilities.
- **Level 3** Unobservable inputs that are supported by little or no market activity and are significant to the fair value of the assets or liabilities.

Following is a description of the valuation methodologies used for instruments measured at fair value on a recurring basis and recognized in the accompanying consolidated financial statements, as well as the general classification of such instruments pursuant to the valuation hierarchy:

Corporate stocks/mutual funds/assets held in trusts – Where quoted market prices are available in an active market, securities are classified within Level 1 of the valuation hierarchy. Level 1 securities include exchange traded equities. If quoted market prices are not available, then fair values are estimated by using pricing models, quoted prices of securities with identical characteristics or discounted cash flows. In certain cases where Level 1 or Level 2 inputs are not available, securities are classified within Level 3 of the hierarchy and include certain real estate investments, and other less liquid securities using investment appropriate models like the income approach for real estate investments. For those assets held in trusts classified as Level 3, the fair value is based on the fair value of underlying investments and Masonic Homes' percentage of interest in the trusts.

The following tables present the fair value measurements of assets recognized in the accompanying consolidated statements of financial position measured at fair value on a recurring basis and the level within the ASC 820 fair value hierarchy in which the fair value measurements fall at October 31:

	2020								
		(In Thousands)							
	F	air Value		Level 1	Level 2		. <u>L</u>	evel 3	
Investments									
Corporate stocks									
Domestic stocks	\$	135,170	\$	135,170	\$	-	\$	-	
Foreign stocks		45,503		45,503		-		-	
Equity mutual funds									
Domestic equity (BGI, Kaspick)		26,314		26,314		-		-	
Foreign equity (GMO, CG, Kas)		121,503		121,503		-		-	
Fixed income mutual funds		64,914		64,914		-		-	
Total investments		393,404		393,404		-		-	
Assets held in trust									
Corporate stocks									
Domestic stocks		322		-		-		322	
Equity mutual funds									
Domestic stocks		3,938		2,805		-		1,133	
Foreign stocks		1,934		1,487		-		447	
Alternative investments		84		-		-		84	
Fixed income mutual funds		5,314		4,435		-		879	
Money market accounts		419		324		-		95	
Total assets held in trust		12,011		9,051		-		2,960	
Total	\$	405,415	\$	402,455	\$	-	\$	2,960	

	2019										
	Fair Value			(In Tho		evel 2	L	evel 3			
Investments											
Corporate stocks											
Domestic stocks	\$	133,512	\$	133,512	\$	-	\$	-			
Foreign stocks		45,910		45,910		-		-			
Equity mutual funds											
Domestic equity (BGI, Kaspick)		37,091		37,091		-		-			
Foreign equity (GMO, CG, Kas)		117,709		117,709		-		-			
Alternative investments		68,919		68,919		-		-			
Fixed income mutual funds		51,037		51,037		-		-			
Total investments		454,178		454,178		-		-			
Assets held in trust											
Corporate stocks											
Domestic stocks		324		-		-		324			
Equity mutual funds						-					
Domestic stocks		4,667		3,085		-		1,582			
Foreign stocks		2,064		1,596		-		468			
Alternative investments		80		-		-		80			
Fixed income mutual funds		5,338		4,470		-		868			
Money market accounts		370		252		-		118			
Total assets held in trust		12,843		9,403		-		3,440			
Total	\$	467,021	\$	463,581	\$	-	\$	3,440			

The following table presents assets recognized in the accompanying consolidated statements of financial position measured at net asset value (NAV) at October 31:

	2020			2019		
	(In Thousands)			housands)		
Investments measured at NAV						
Corporate stocks						
Foreign stocks	\$	45,418	\$	45,014		
Equity mutual funds						
Domestic equity (BGI, Kaspick)		87,508		91,306		
Foreign equity (GMO, CG, Kas)		89,340		90,720		
Alternative investments		141,610		153,916		
Fixed income mutual funds		135,633		121,687		
Private Markets		25,625		14,671		
Total	\$	525,134	\$	517,314		

The following table reconciles the beginning and ending balances of recurring fair value measurements recognized in the accompanying consolidated financial statements using significant unobservable (Level 3) inputs:

	 et Held in Trust
Balance, October 31, 2018	\$ 3,279
Total realized and unrealized gain and loss	
Included in changes in net assets with donor restrictions	 161
Balance, October 31, 2019	3,440
Total realized and unrealized gain and loss	
Included in changes in net assets with donor restrictions	 (480)
Balance, October 31, 2020	\$ 2,960

As required by ASC Topic 820, the investments are classified within the level of the lowest significant input considered in determining fair value.

The following table provides the fair value and redemption terms and restrictions for investments measured at NAV as of October 31, 2020 and 2019:

Fund Type	tho	Fair Value (in tho thousands) Oct		Fair Value (in thousands) October 31, 2019		thousands)		Commitments (in thousands)		Commitments (in thousands)		Commitments (in thousands)		ds) Commitments (in Commitments (in 31, thousands) thousands)		mmitments (in Frequency (if thousands) Currently		mmitments (in Frequency (if thousands) Currently Red		Redemption Notice Period	Redemption Restriction
Corporate stocks																					
Foreign stocks	\$	45,418	\$	45,014	\$	-	\$	-	Monthly	30 days	None										
Equity mutual funds																					
Domestic equity		87,508		91,306		-		-	Daily	1 to 5 days	None										
Foreign equity		89,340		90,720		-		-	Daily, Monthly	0 days	None or minimum of \$250										
Alternative investments																					
Global Macro (Caxton Global Investment)		19,439		20,180		-		-	Quarterly	Quarterly	45 days, lock-up 1st year										
Credit Long/Short (Caspian)		26,852		25,849		-		-	Quarterly	Quarterly	45 days										
PIMCO Bravo II		12,400		20,148		-		-	n/a	n/a	n/a										
Broad Reach		18,622		20,832		-		-	Quarterly	Quarterly	90 days										
Engadine		-		23,587		-		-	Quarterly	Quarterly	45 days										
400 Capital		24,261		24,597		-		-	Quarterly	Quarterly	60 days										
Real Estate (UBS TPF)		16,580		18,723		-		-	Quarterly	Quarterly	60 days										
Renaissance		23,456		-		-		-	Monthly	30 days	30 days										
Fixed income mutual funds		135,633		121,687		-		-	Daily	0 to 3 days	None										
Private markets		25,625		14,671		39,312		33,800	n/a	n/a	n/a										
	\$	525,134	\$	517,314	\$	39,312	\$	33,800													

Foreign stocks – This represents an investment in Acadian Non-US All Cap Equity (USD Hedged) Fund. The fund's objective is to seek long-term capital appreciation in investing primarily in common stocks of international issuers. This will include both large and small-cap issuers as well as opportunistic exposure to issuers in the emerging markets. Acadian uses a quantitative model to invest in all cap international value equity.

Domestic equity – These common trust funds are invested and reinvested primarily in a portfolio of equity securities with the objective of approximating as closely as practicable the capitalization weighted total rate of return of the entire United States market for publicly traded equity securities. The criterion for selection of investments is the Dow Jones U.S. Total Stock Market Index.

Foreign equity – This category represents investments in Global Equity Long-Only Fund LP, and the Lindsell Train Global Equity Fund.

The Global Equity Long-Only Fund LP's investment objective is to invest primarily in long-only portfolio of global equities. The Lindsell Train Global Equity Fund's primary objective is to protect the real value of clients' capital and income over time. The aim is to invest only in 'exceptional' companies that have that rare ability to grow the real value of their profits and cash flows over long periods of time. The investments are spread across global markets, and the objective of the underlying funds is to provide investors with capital appreciation and dividend income, while charging a lower expense fee than traditional mutual funds.

Alternative investments

Global Macro ("Caxton Global Investment") – The Fund's objective is capital appreciation. Its principal activity is trading in the international currency, financial, commodities and securities markets. The fund has a broad mandate to trade in all exchange and over-the-counter markets, and to trade in derivative products and other instruments. The fund pursues these activities through the investment of its capital in Caxton International Limited, a BVI business company, through Caxton Intermediate Fund L.P., a BVI international limited partnership, with the exception of certain short-term investments for cash management purposes, strategic investments, and currency hedging transactions with respect to T-Euro Shares, T-GBP Shares, T-AUD Shares, and T-JPY Shares respectively.

Credit Long/Short ("Caspian") – The investment objective of the Fund, the Intermediate fund, and the Master fund is to achieve long-term capital appreciation, on a favorable risk-adjusted basis, by applying a flexible and opportunistic approach to investing which involves evaluating the current attractiveness of various asset classes, including bank loans, bonds, equities, speculative investments, and cash equivalents, and investing its assets accordingly.

PIMCO Bravo II – An opportunistic residential and commercial credit strategy seeking to capitalize on the continued deleveraging and re-regulation of the financial system, with particular focus on bank disposition of assets for noneconomic reasons. The Fund seeks to earn long-term returns by acquiring discounted loans or structured credit tied to residential or commercial real estate markets in the U.S. or Europe, managing assets through restructuring, high-quality specialty servicing, and exerting operational control to extract additional value, purchasing assets with exposure to a potential U.S. housing recovery, and targeting uncrowded areas of global credit markets that fall in between public securities and private real estate markets.

Broad Reach Fund – The Fund will generally focus on seeking an enhanced risk adjusted return through capital appreciation within a macro investment framework, investing primarily in global macro opportunities with a focus on emerging markets securities and related derivatives, across the complete universe of FX, rates, credit and equity as well as commodities. The Fund expects to utilize discretionary macro processes, systematic macro processes and special situation macro processes and aims to deliver returns that are agnostic to the business cycle of emerging markets.

Engadine Equity Fund – The Fund's primary investment focus will be long and short position in equity securities of issuers from developed markets. The Investment Manager will carry out detailed fundamental analysis and proprietary valuation assessments to construct a portfolio of high conviction ideas, with gross and net market exposures managed carefully with the aim of generating positive returns in all market environments. The portfolio will be the result of a bottom-up analysis agnostic to sector or to geography. Both long and short positions are targeted to generate positive returns.

400 Capital Credit Opportunities Fund – The Fund seeks to achieve high absolute returns with low volatility and low correlation to traditional fixed income and equity markets by investing in credit investments across credit sectors and throughout an issuer's capital structure with a primary focus on structured credit, which includes secured and structured commercial, consumer and corporate assets. The Fund may also pursue direct lending opportunities, including joint ventures with third parties and debt and/or equity investments in newly formed lending companies. Further, the Fund may use a variety of instruments to manage credit spread duration, interest rate duration and market volatility. The execution of the Investment Manager's strategy revolves around three core functions: (1) research and quantitative modeling, (2) portfolio and risk management, and (3) surveillance and loss mitigation.

Real Estate ("UBS TPF") – This is an investment in an actively managed core portfolio of equity real estate that seeks to provide attractive returns while limiting downside risk and has both relative and real return objectives. Its relative performance objective is to outperform the NFI-ODCE index over any given three-to-five-year period. The fund's real return performance objective is to achieve at least a 5% real rate of return (i.e., inflation-adjusted return), before advisory fees, over any given three-to-five-year period.

Renaissance Equity Fund – Renaissance Technologies, LLC uses a quantitatively heavy, systematic process to invest long and short in equities. Renaissance has state-of-the-art infrastructure to collect vast amounts of data, which the team analyzes in order to identify market anomalies. The end goal of the strategy is to produce alpha by applying mathematical insights to the liquid, listed equities markets. Renaissance Equity Fund seeks to capitalize on market inefficiencies to produce a differentiated return stream with low volatility and a high Sharpe ratio.

Fixed income mutual funds – This category includes the following funds: Columbus Unconstrained Bond Fund, BlackRock US TIPS, and Wellington CTF Opportunistic. These are comingled funds with an investment strategy that invests across the fixed income spectrum, including TIPS, treasuries, investment grade and high yield credit, and asset backed securities. These funds are valued monthly.

Private markets – Commitments of \$36 million, split between private equity and private debt, and \$10 million in private real assets, were approved by the Investment Committee for 2020. In private equity, commitments of \$2.67 million to Spark Capital Growth Fund III, \$1.33 million to Spark Capital VI, and \$4 million each to Ocean Avenue Fund IV, and Unicorn Partners Fund III, and AEA Investors Small Business Fund IV were made. These commitments are in addition to \$40 million in commitments made in 2019, split between private equity and private credit. Additional commitments will be made throughout the coming years to further diversify the portfolio by strategy and vintage year. Total unfunded commitment at October 31, 2020, was \$39.3 million. The investments can only be redeemed upon liquidation of the underlying assets of the funds. These Funds are illiquid, however, a secondary market exists.

NOTE 5 - PROPERTY AND EQUIPMENT

Property and equipment consisted of the following as of October 31:

		2020		2019
	(In T	housands)	(In T	Thousands)
Land and improvements	\$	16,394	\$	16,338
Buildings and improvements		246,807		245,623
Furniture and equipment		30,067		28,635
Construction in progress		76,383		31,095
Leasehold improvement		245		245
Total property and equipment		369,896	'	321,936
Less: accumulated depreciation		(168,918)		(160,824)
Property and equipment, net	\$	200,978	\$	161,112

Depreciation expense for the years ended October 31, 2020 and 2019, totaled \$8,138,000 and \$8,181,000, respectively.

The following disclosure is made pursuant to Section 1790 (a) (3) of the California Health and Safety Code. The Organization is in the process of a facility development project on its campuses in Union City and Covina, which would expand its service offering. On October 10, 2017, in accordance with the Internal Revenue Service Code Section 501(c)(3), Masonic Homes of California submitted an abbreviated COA application to the California Department of Social Services – Continuing Care Branch ("DSS") in connection with its planned construction of a skilled nursing facility at its Covina, California community. DSS approved the construction project on November 16, 2017 and construction commenced thereafter. Consistent with its charitable mission to provide residential and other services to seniors, the purpose of this construction project is to develop a stand-alone health center, including 32 beds (28 units) of skilled nursing. This new health center will accommodate seniors who, currently, must be placed in off-campus programs to receive skilled nursing services. Memory care services will also be available in the skilled nursing facility. During the fiscal years ended October 31, 2020 and 2019, Masonic Homes of California expended \$5,972,000 and \$11,224,000, respectively in pre-construction & construction costs in connection with this project, which included permitting fees and fees for architectural, engineering and other professional services as well as building construction hard costs. As of October 31, 2020, these costs have totaled \$26,658,000. The Masonic Homes has committed \$35 million toward this project.

On April 30, 2020, Masonic Homes of California submitted an abbreviated COA application to the California Department of Social Services – Continuing Care Branch ("DSS") in connection with its proposed project to create additional assisted living and memory care capacity at its Union City, California Campus. DSS issued its approval on June 7, 2020. In addition, Masonic Homest is improving existing residential facilities at that Campus, and conducting significant repairs and enhancements to that Campus' landscaping and roadways. Consistent with its charitable mission to provide senior residential and related services, the purpose of the project is to both increase and enhance existing senior services by (i) constructing a two-story residential building which will include 28 memory care and assisted living units, and (ii) repairing and renovating existing residential buildings and other infrastructure. During the fiscal years ended October 31, 2020 and 2019, Masonic Homes of California expended \$38,825,000 and \$5,226,000, respectively in pre-construction & construction costs in connection with this project, including regulatory and professional services fees and constructions costs. As of October 31, 2020, these costs have totaled \$47,768,000. The Masonic Homes has committed \$93 million toward this project

NOTE 6 – ASSETS HELD IN TRUSTS

Assets held in trusts consisted of the following as of October 31:

	2	2019		
	(In Th	(In Thousands		
Contributions receivable from split-interest agreements	\$	303	\$	306
Assets of pooled income fund		626		644
Assets of split-interest agreements		7,466		7,702
Assets of charitable gift annuities		962		1,056
Beneficial interest in perpetual trusts		2,654		3,135
Total assets held in trusts	\$	12,011	\$	12,843

Contributions receivable from split-interest agreements – Contributions receivable from split-interest agreements represent the estimated net present value of Masonic Homes' interest in various irrevocable trusts held by third parties. The net present value of these receivables was determined using the tax deduction methodology from the IRS.

Assets of pooled income fund – Assets of the Pooled Income Fund represent the fair value of assets held in the Pooled Income Fund, which was organized in 1974 as a charitable trust to which donors contribute irrevocable remainder interests in investments while retaining an income interest for life for one or more beneficiaries. All dividend and interest income of the Pooled Income Fund is distributed quarterly to the beneficiaries, based on their proportionate share of the Pooled Income Fund. Upon the death of each donor's last income beneficiary, the remainder interest becomes available for Masonic Homes' use.

Contributions are measured at the fair value of the assets received and discounted for the estimated life expectancy of the donor, which is obtained from life expectancy tables published by the IRS. The amount discounted is reported as discount for future interest and recognized using the straight-line method over the donor's remaining life expectancy. The interest rate used in calculating the discount approximates the average return provided by the fund in the years prior to the applicable contribution. As of October 31, 2020, and 2019, the rate was estimated to be 3.955% and 4.08% respectively.

Assets of charitable remainder trusts – Assets of charitable remainder trusts consist of cash and other assets received under various irrevocable charitable trusts of which Masonic Homes is the trustee. The assets received under these agreements are recorded at estimated fair market value when received. Masonic Homes utilizes an outside fund consultant to value these assets annually.

Assets of charitable gift annuities – Assets of charitable gift annuities consist of cash and other assets received under irrevocable annuity contracts. These contracts guarantee a specified amount for the life of the donor, or beneficiaries designated by the donor. The assets received are not commingled with the general assets of Masonic Homes. A reserve account has been established and invested in accordance with California statutes. The discount rates used range from 0.4% to 6.2%. Upon the death of the donor, the remaining funds revert to Masonic Homes and are taken into income. The (decrease) increase in present value of the gift annuities for the years ended October 31, 2020 and 2019, was \$(151,572) and \$88,800, respectively.

Beneficial interests in perpetual trusts – Beneficial interests in perpetual trusts represent the net present value of Masonic Homes' irrevocable interest in the income generated from various perpetual trusts held by third-party trustees. The assets of the trusts have been donor restricted for investment in perpetuity.

NOTE 7 - DEFERRED REVENUE FROM ASSIGNED ASSETS

Changes in deferred revenue from assigned assets are as follows for the years ended October 31:

		2020		2019	
	(In Th	nousands)	(In T	Thousands)	
Balance, beginning of year	\$	23,757	\$	25,791	
Received from new residents		156		2,840	
Other payments/ settlements		(132)		(328)	
Amortized					
Due to death and withdrawals		(1,187)		(1,868)	
Based on actuarial calculation		(2,409)		(2,678)	
Balance, end of year	\$	20,185	\$	23,757	

NOTE 8 - REFUNDABLE ADVANCE FEES

Changes in refundable advance fees are as follows for the years ended October 31:

	2	020		2019
	(In Tho	ousands)	(In Th	nousands)
Balance, beginning of year	\$	35,788	\$	35,081
Received from new residents		4,926		4,364
Deposits refunded to residents		(2,542)		(3,657)
Balance, end of year	\$	38,172	\$	35,788

NOTE 9 - NET ASSETS WITH DONOR RESTRICTIONS

Net assets with donor restrictions consisted of the following as of October 31:

	2020					2019				
		(In Thousands)				(In Tho	housands)			
	Purpose Restricted Endowment				Purpose Endowment Restricted				_ Er	ndowment
Available for use in awarding scholarships or other programs related to children Available for use in the activities of the homes in Union	\$	5,823	\$	1,595	\$	5,598	\$	1,595		
City and Covina upon lapse of time restrictions		10,469		153,417		11,157		152,435		
	\$	16,292	\$	155,012	\$	16,755	\$	154,030		

Net assets were released from donor restrictions as shown in the following table for the years ended October 31, 2020 and 2019. Net assets were released from donor restrictions by incurring expenses satisfying the restricted purposes or by occurrence of other events specified by donors.

			2019	
	(In Th	(In Th	nousands)	
Use in the activities of the home for adults in				
Union City, California	\$	846	\$	1,276
Use in the activities of the home for adults/children in				
Covina, California		4,233		123
Use in Masonic Outreach Services		5		168
Use in awarding scholarships and other community sponsorhip		75		72
Total net assets released from restrictions	\$	5,159	\$	1,639

NOTE 10 - RETIREMENT PLANS

Defined contribution plan – The California Masonic Retirement Plan II ("Retirement Plan"), a defined contribution plan sponsored by the Grand Lodge, was effective on April 1, 2007. Masonic Homes, Acacia Creek – UC, the Grand Lodge, and the Temple participate in the Retirement Plan that covers all employees who meet certain age and service requirements. The Retirement Plan provides for both an employer contribution and an employer match of employee contributions. The total employer contributions and matches made by the Masonic Homes and Acacia Creek – UC to the Plan were \$1,776,000 and \$1,534,000 for the years ended October 31, 2020 and 2019, respectively.

NOTE 11 - RELATED-PARTY TRANSACTIONS

The Grand Lodge provides general and administrative support to Masonic Homes and Acacia Creek – UC, for which the Grand Lodge is reimbursed through an allocation of certain expenses. The allocations to the Masonic Homes and Acacia Creek – UC, were \$8,291,000 and \$8,111,000 for the years ended October 31, 2020 and 2019, respectively.

NOTE 12 - CONTINGENCIES AND COMMITMENTS

The Organization can potentially be a party to various claims and legal actions in the normal course of business. In the opinion of management, based upon current facts and circumstances, the resolution of these matters is not expected to have a material adverse effect on the financial position of the Organization.

The health care industry is subject to numerous laws and regulations of federal, state, and local governments. These laws and regulations include, but are not necessarily limited to, matters such as licensure, accreditations, and government health care program participation requirements, reimbursement for patient services, and Medicare and Medicaid fraud and abuse. Government activity continues with respect to investigations and allegations concerning possible violations of fraud and abuse statutes and regulations by health care providers. Violations of these laws and regulations could result in expulsion from government health care programs, together with the imposition of significant fines and penalties, as well as significant repayments for patient services previously billed. Management believes that the Company is in compliance with fraud and abuse, statutes, as well as other applicable government laws and regulations. While no regulatory inquiries have been made, compliance with such laws and regulations can be subject to future government review and interpretation, as well as regulatory actions known or unasserted at this time.

In March 2020, the World Health Organization declared the novel coronavirus (COVID-19) a global pandemic and recommended containment and mitigation measures worldwide. The Organization's operations are located in California, which has restricted gatherings of people due to the COVID-19 outbreak. Given the dynamic nature of these circumstances and business disruption, the Organization anticipates a significant short-term impact. The Organization will continue to monitor the situation closely, but given the uncertainty about the ongoing situation, an estimate of the impact to the consolidated financial statements cannot be made at this time.

NOTE 13 – LONG-TERM DEBT

Long-term debt at October 31, 2020 and 2019, consisted of the following:

	(In T	2020 Thousands)	(In T	2019 housands)
Association of Bay Area Government Bonds, Series 2013A, variable rate equal to one month LIBOR plus 35 basis points, annual payments beginning November 1, 2016 continuing to July 1, 2038	\$	87,235	\$	90,585
Bank of America term loan, fixed rate of 190 basis points, monthly payments beginning September 15, 2016, amortized over 25 years with a balloon payment due August 15, 2021		51,895		53,898
Bank of America N.A. loan, variable rate equal to one month LIBOR plus 45 basis points, annual payments beginning November 1, 2016 continuing to November 1, 2038		4,246		4,251
		143,376		148,734
Less current portion		55,362		5,358
Less net unamortized cost of issuance		88,014 422		143,376 396
	\$	87,592	\$	142,980

Nontaxable variable rate revenue bonds – Acacia Creek – UC issued \$99,423,000 in Variable Rate Revenue Bonds, Series 2013A on October 29, 2013. The bonds were issued through the Association of Bay Area Governments ("ABAG") and have a maturity date of July 1, 2038. The bonds were privately placed with Bank of America Public Capital Corporation ("BAPCC"). The Masonic Homes is the guarantor of all obligations of Acacia Creek – UC under the agreement.

The proceeds of the bonds were used to retire the Acacia Creek – UC Variable Rate Revenue Bonds, Series 2008A issued on January 30, 2008, in the amount of \$93,625,000 and to fund the termination cost related to the Morgan Stanley Swap dated December 20, 2007, in the amount of \$5,491,000. The balance of the proceeds in the amount of \$307,000 was used to fund certain issuance costs related to the Series 2013A Variable Rate Revenue Bonds. Other issuance costs related to the 2013A bonds in the amount of \$33,000 were paid directly by Acacia Creek – UC. Total issuance costs therefore related to the 2013A bonds were \$340,000.

The bonds carry an interest rate equal to 80% of one month LIBOR plus 35 basis points reset on the first business day of every month. The interest rate at October 31, 2020 was 0.462%. The interest is effective through March 31, 2021, at which time the interest rate will be re-negotiated with Bank of America Public Capital Corporation ("BAPCC") or the loan will be retired. Under the terms of the bonds they are secured by the investments held by the Masonic Homes.

Taxable variable rate loan – Acacia Creek – UC entered into a 5-year Taxable Variable Rate Loan through Bank of America, N.A. loan on October 29, 2013, in the amount of \$4,840,000. The maturity date of the loan is November 1, 2038. The Masonic Homes is the guarantor of all obligations of Acacia Creek – UC under the agreement.

The proceeds of the loan were used to fund the termination cost related to the Bank of America swap dated May 25, 2011, in the amount of \$4,840,000. Issuance cost related to the loan was \$30,003 and was paid directly by Acacia Creek – UC.

The loan carries an interest rate equal to one month LIBOR plus 45 basis points reset on the first business day of every month. The interest rate at October 31, 2020 was 0.591% The interest is effective through March 31, 2021, at which time the interest rate will be re-negotiated with Bank of America N.A. or the loan will be retired. Under the terms of the loan it is secured by the investments held by the Masonic Homes.

Term Ioan – On August 15, 2016, Masonic Homes entered into an unsecured term Ioan with a bank in the amount of \$60,000,000 to take advantage of favorable interest rates and to fund a portion of the construction costs of the campus master plan projects for Union City Phase I and Covina Phase II. The Ioan is amortized over 25 years at a rate of 1.9% with monthly payments of \$252,000 and a balloon payment due on August 21, 2021.

Future minimum payment schedule – Total annual maturities of long-term debt as of October 31, 2020, are as follows (In Thousands):

2021	\$ 55,362
2022	3,577
2023	3,694
2024	3,822
2025	3,950
Thereafter	 72,549
	\$ 142,954

Interest paid for the years ended October 31, 2020 and 2019, on long-term debt was \$2,038,000 and \$3,199,000, respectively.

NOTE 14 - UNIFORM PRUDENT MANAGEMENT OF INSTITUTIONAL FUNDS ACT (UPMIFA) DISCLOSURES

Board interpretation of law

Interpretation of Relevant Law UPMIFA enacted by California, FMV preservation – The Board of Trustees of the Masonic Homes has interpreted the California Prudent Management of Institutional Funds Act ("CPMIFA") as requiring the preservation of the fair value of the original gift as of the gift date of the donor-restricted endowment funds absent explicit donor stipulations to the contrary. As a result of this interpretation, the Masonic Homes classifies as permanently restricted net assets (a) the original value of gifts donated to the permanent endowment, (b) the original value of subsequent gifts to the permanent endowment, and (c) accumulations to the permanent endowment made in accordance with the direction of the applicable donor gift instrument at the time the accumulation is added to the fund. The remaining portion of the donor-restricted endowment fund that is not classified in permanently restricted net assets is classified as unrestricted or temporarily restricted net assets until those amounts are appropriated for expenditure by the Masonic Homes in a manner consistent with the standard of prudence prescribed by CPMIFA. In accordance with CPMIFA, the Masonic Homes considers the following factors in making a determination to appropriate or accumulate donor-restricted endowment funds:

- a. The duration and preservation of the fund
- b. The purposes of the Masonic Homes and the donor-restricted endowment fund
- c. General economic conditions
- d. The possible effect of inflation and deflation
- e. The expected total return from income and the appreciation of investments
- f. Other resources of the Masonic Homes
- g. The investment policies of the Masonic Homes

Spending policy, investing policy, and strategy

Return objectives and risk parameters – Masonic Homes has adopted investment and spending policies for endowment assets that attempt to provide a predictable stream of funding to programs supported by its endowment while seeking to maintain the purchasing power of the endowment assets. Endowment assets include those assets of donor-restricted funds that the Masonic Homes must hold in perpetuity or for a donor-specified period(s) as well as board-designated funds. Under this policy, as approved by the Board of Trustees, the endowment assets are invested in a manner that is intended to produce results that exceed the price and yield results of various market benchmarks appropriate to the investment classes utilized while assuming a moderate level of investment risk. The Masonic Homes expects its endowment funds, over time, to provide an average rate of return of approximately 6.5% to 7.0% annually. Actual returns in any given year may vary from this amount.

Strategies employed for achieving objectives – To satisfy its long-term rate-of-return objectives, Masonic Homes relies on a total return strategy in which investment returns are achieved through both capital appreciation (realized and unrealized) and current yield (interest and dividends). The Masonic Homes targets a diversified asset allocation that places a greater emphasis on equity-based investments to achieve its long-term return objectives within prudent risk constraints.

Spending policy and how the investment objectives relate to spending policy – For 2019/2020, Masonic Homes had a past policy of appropriating for distribution 4.50% to 5.00% of its endowment fund's average fair value over the prior twenty quarters through the calendar year-end proceeding the fiscal year in which the distribution is planned. In establishing this policy, the Masonic Homes considered the long-term expected return on its endowment. Accordingly, over the long term, the Masonic Homes expects the current spending policy to allow its endowment to grow at an average of 2.00% annually. This is consistent with the Masonic Homes' objective to maintain the purchasing power of the endowment assets held in perpetuity or for a specified term, as well as to provide additional real growth through new gifts and investment return.

Endowments by net asset class, in total and by fund

	October 31, 2020 (In Thousands)								
	Without Donor Restrictions			th Donor strictions	Er	ndowment			
Donor-restricted endowment funds Board-designated endowment funds	\$	- 246,145	\$	16,292 -	\$	155,012 -			
Total endowment funds	\$	246,145	\$	16,292	\$	155,012			
				ber 31, 2019 [housands]					
		hout Donor estrictions		th Donor strictions	En	dowment			
Donor-restricted endowment funds Board-designated endowment funds	\$	- 248,439	\$	16,764 <u>-</u>	\$	154,029 -			
Total endowment funds	\$	248,439	\$	16,764	\$	154,029			

Reconcile beginning and ending balance by net asset class

		nout Donor estrictions	th Donor strictions (In Thous				Total
Endowment net assets,			`		,		
October 31, 2019	\$	248,439	\$ 16,764	\$	154,029	\$	419,232
Investment return: Realized gains (losses) Investment Income Unrealized gains (losses)		(758) 4,644 13,395	(88) 94 (219)		- - -		(846) 4,738 13,176
Total Investment Return Contributions Release from restrictions Release/transfer to general fund and/or operation Expenses		17,281 - - (17,607) (1,968)	(213) 4,900 (5,159) -		- 983 - -	_	17,068 5,883 (5,159) (17,607) (1,968)
Endowment net assets,							
October 31, 2020	\$	246,145	\$ 16,292	\$	155,012	\$	417,449
Endowment net assets,	Re	nout Donor estrictions	th Donor strictions (In Thous		,		Total
October 31, 2018	\$	231,224	\$ 13,466	\$	153,425	\$	398,115
Investment return: Realized gains (losses) Investment Income Unrealized gains (losses)		10,667 5,635 20,032	243 109 1,427		- - -		10,910 5,744 21,459
Total Investment Return Contributions Release from restrictions Release/transfer to general fund and/or operation Expenses		36,334 - - (17,303) (1,816)	1,779 3,158 (1,639) - -		- 604 - -		38,113 3,762 (1,639) (17,303) (1,816)
Endowment net assets, October 31, 2019	\$	248,439	\$ 16,764	\$	154,029	\$	419,232

Nature and types of restrictions

Endowment – Masonic Homes' endowment consists of approximately 16 individual funds established for a variety of purposes. Its endowment includes both donor-restricted endowment funds and funds designated by the Board of Trustees to function as endowments. As required by generally accepted accounting principles, net assets associated with endowment funds, including funds designated by the Board of Trustees to function as endowments, are classified and reported based on the existence or absence of donor-imposed restrictions.

Aggregate amount of deficiencies for donor-restricted endowments

Funds with deficiencies – From time to time, the fair value of assets associated with individual donor-restricted endowment funds may fall below the level that the donor requires the Masonic Homes to retain as a fund of perpetual duration. In accordance with generally accepted accounting principles, there was no deficiency of this nature that was reported in net assets without donor restrictions as of October 31, 2020 and 2019, respectively.

NOTE 15 – FUNCTIONAL CLASSIFICATION OF EXPENSES

Expenses by function (in thousands) were as follows for the year ended October:

										202	20								
					Progran	Expen	ses							Supporti	ing Serv	ices			
	cia Creek peration	I	Masonic Homes peration	Οι	asonic itreach ervices	Cei You	asonic nter for uth and amilies	Scholars Comr Spons	nunity		l Program	Mar	keting	gement General	Fund	raising	Sup	Total oporting ervices	Total solidated
Salaries and wages	\$ 2,827	\$	20,485	\$	1,618	\$	2,754	\$	-	\$	27,684	\$	196	\$ -	\$	-	\$	196	\$ 27,880
Employee benefits	857		4,526		267		367		-		6,017		43	-		-		43	6,060
Payroll taxes	195		1,360		118		185		-		1,858		14	-		-		14	1,872
Pension plan contributions	183		1,322		98		155		-		1,758		18	-		-		18	1,776
Audit and tax fees	31		108		-		-		-		139		-	-		-		-	139
Legal fees	1		155		2		18		-		176		-	-		-		-	176
Other professional fees	67		593		20		20		-		700		12	-		-		12	712
Operating supplies and services	340		984		78		151		-		1,553		66	-		-		66	1,619
Information technology	4		55		1		5		-		65		-	-		-		-	65
Dues, licenses and permit	37		235		-		5		-		277		-	-		-		-	277
Insurance	431		1,084		-		64		-		1,579		-	-		-		-	1,579
Property taxes	114		320		-		-		-		434		-	-		-		-	434
Utilities, maintenance and facility expenses	695		2,495		-		278		-		3,468		-	-		-		-	3,468
Travel	3		64		58		15		-		140		-	-		-		-	140
Resident care and services	1,022		8,001		53		16		-		9,092		5	-		-		5	9,097
Non resident assistance	-		-		3,867		-		-		3,867		-	-		-		-	3,867
Depreciation	2,712		5,367		-		59		-		8,138		-	-		-		-	8,138
Promotion and advertising	-		-		-		-		-		-		31	-		-		31	31
Scholarship and community sponsorship	-		-		-		-		61		61		-	-		-		-	61
Interest expense	1,015		1,023		-		-		-		2,038		-	-		-		-	2,038
Miscellaneous expenses	118		156		1		7		-		282		3	-		-		3	285
Shared service allocation	 													 7,347		952		8,299	 8,299
Total program expenses	\$ 10,652	\$	48,333	\$	6,181	\$	4,099	\$	61	\$	69,326	\$	388	\$ 7,347	\$	952	\$	8,687	\$ 78,013

	2019										
			Progra	m Expenses				Supporti	ing Services		
	Acacia Creel Operation	Masonic Homes Operation	Masonic Outreach Services	Masonic Center for Youth and Families	Scholarship and Community Sponsorship	Total Program Expenses	Marketing	Management and General	Fundraising	Total Supporting Services	Total Consolidated
Salaries and wages	\$ 2,574	\$ 18,844	\$ 1,456	\$ 2,576	\$ -	\$ 25,450	\$ 192	-	-	\$ 192	\$ 25,642
Employee benefits	668	4,397	256	348	-	5,669	37	-	-	37	5,706
Payroll taxes	183	1,268	105	179	-	1,735	14	-	-	14	1,749
Pension plan contributions	158	1,150	79	130	-	1,517	17	-	-	17	1,534
Audit and tax fees	34	121	-	-	-	155	-	-	-	-	155
Legal fees	3	323	-	6	-	332	-	-	-	-	332
Other professional fees	108	161	2	88	-	359	23	-	-	23	382
Operating supplies and services	377	1,103	109	124	-	1,713	88	-	-	88	1,801
Information technology	4	65	1	10	-	80	-	-	-	-	80
Dues, licenses and permit	40	238	-	14	-	292	-	-	-	-	292
Insurance	365	1,015	-	54	-	1,434	-	-	-	-	1,434
Property taxes	118	282	-	-	-	400	-	-	-	-	400
Utilities, maintenance and facility expenses	743	2,651	-	293	-	3,687	-	-	-	-	3,687
Travel	20	177	139	47	-	383	-	-	-	-	383
Resident care and services	952	7,877	28	35	-	8,892	19	-	-	19	8,911
Non resident assistance	-	-	3,386	-	-	3,386	-	-	-	-	3,386
Depreciation	2,684	5,437	-	60	-	8,181	-	-	-	-	8,181
Promotion and advertising	-	-	-	-	-	-	37	-	-	37	37
Scholarship and community sponsorship	-	-	-	-	114	114	-	-	-	-	114
Interest expense	2,140	1,059	-	-	-	3,199	-	-	-	-	3,199
Miscellaneous expenses	25	221	2	12	-	260	2	-	-	2	262
Shared service allocation		<u> </u>	<u> </u>					7,121	990	8,111	8,111
Total program expenses	\$ 11,196	\$ 46,389	\$ 5,563	\$ 3,976	\$ 114	\$ 67,238	\$ 429	\$ 7,121	\$ 990	\$ 8,540	\$ 75,778

Expenses, such as depreciation, supplies, personnel, and occupancy costs, are allocated among program services and supporting services classifications on the basis of time records and on estimates made by the Organization's management.

NOTE 16 – LIQUIDITY AND AVAILABILITY

The following table reflects the Organization's financial assets as of October 31, available for general expenditure within one year:

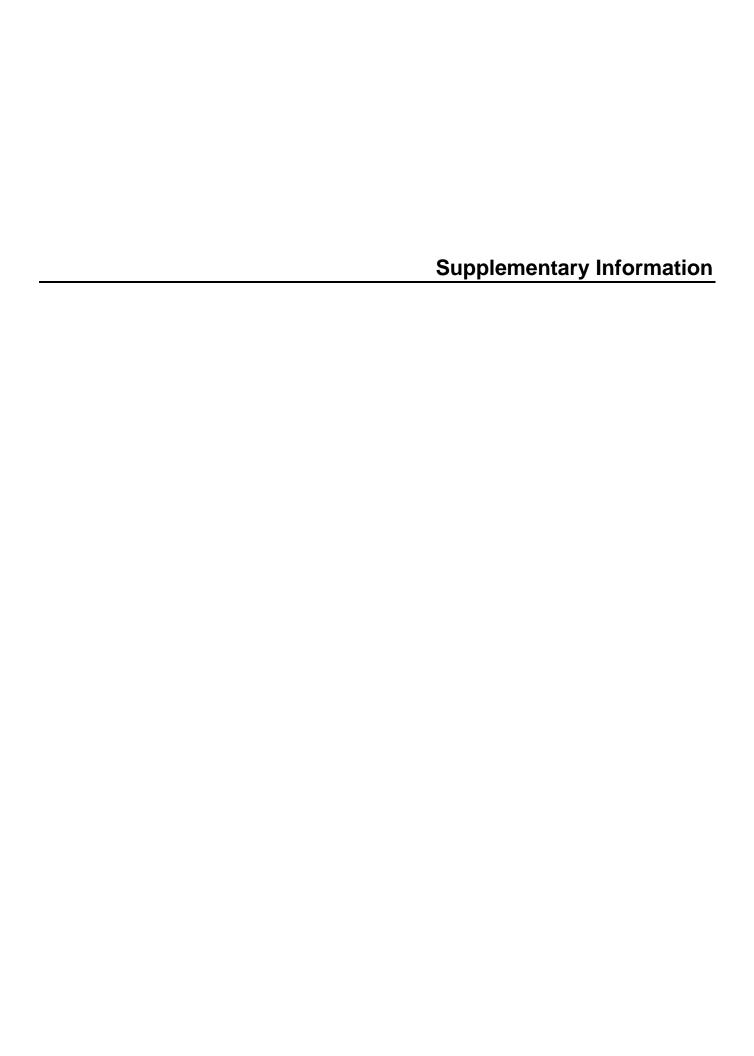
		2020		2019
	(In T	(In Thousands)		housands)
Financial assets				
Cash and cash equivalents	\$	12,250	\$	12,087
Receivables, net		2,871		2,797
Related party receivables		617		534
Assets held for sale		217		856
Financial assets available to meet cash needs for general				
expenditure within one year	\$	15,955	\$	16,274

Financial assets are considered unavailable when illiquid or not convertible to cash within one year. The organization has adequate unrestricted liquid assets to ensure it can meet its current and future obligations. The organization will be making expenditures on several major long-term capital projects in the next year. These future expenditures are not included in current assets as the amounts are interminable and are included in investments as of October 31, 2020.

NOTE 17 - SUBSEQUENT EVENTS

Subsequent events are events or transactions that occur after the consolidated statement of financial position date but before the consolidated financial statements are available to be issued. The Organization recognizes in the consolidated financial statements the effects of all subsequent events that provide additional evidence about conditions that existed at the date of the consolidated statement of financial position, including the estimates inherent in the process of preparing the consolidated financial statements. The Organization's consolidated financial statements do not recognize subsequent events that provide evidence about conditions that did not exist at the date of the consolidated statement of financial position but arose after the consolidated statement of financial position date and before the consolidated financial statements are available to be issued.

The Organization has evaluated subsequent events through February 24, 2021, which is the date the consolidated financial statements were available to be issued.



Masonic Homes of California and Subsidiaries Consolidating Statements of Financial Position October 31, 2020 (With Summarized Comparative Information as of October 31, 2019) (In Thousands)

	Aggaig Crook		onor Restriction		With Donor Restriction	October 21, 2020	October 24, 2010
	Acacia Creek Union City	Masonic Homes	Elimination/ Reclass	Total	Masonic Homes	October 31, 2020 Consolidated	October 31, 2019 Total
Assets	<u> </u>	Homes	rectass	Total	Homes	Consolidated	Consolidated Comparative Totals Only
Current assets							
Cash and cash equivalents - unrestricted	\$ 280	\$ 11,970	\$ -	\$ 12,250	\$ -	\$ 12,250	\$ 12,087
Funds held for residents	· -	1,002	· -	1,002	· -	1,002	860
Receivables, net	28	2,843	-	2,871	-	2,871	2,797
Notes receivable - related party	-	10,000	(10,000)	-	-	-	-
Prepaid expenses and other assets	3,703	530	-	4,233	-	4,233	941
Current portion of related party receivable	-	2,312	(2,201)	111	506	617	534
Assets held for sale		217		217		217	856
Total current assets	4,011	28,874	(12,201)	20,684	506	21,190	18,075
Investments, at fair value	19,817	738,444	-	758,261	160,277	918,538	971,492
Long term portion of related party receivable	-	-	-	-	867	867	1,236
Property and equipment, net	68,078	132,900	-	200,978	=	200,978	161,112
Assets held in trusts	-	-	-	-	12,011	12,011	12,843
Funds held for residents	373	-	-	373	-	373	403
Other assets		7,302	(6,480)	822		822	1,205
Total assets	\$ 92,279	\$ 907,520	\$ (18,681)	\$ 981,118	\$ 173,661	\$ 1,154,779	\$ 1,166,366

Masonic Homes of California and Subsidiaries Consolidating Statements of Financial Position (Continued) October 31, 2020 (With Summarized Comparative Information as of October 31, 2019) (In Thousands)

	Acacia Creek Union City		Oonor Restriction Elimination/ Reclass	Total	With Donor Restriction Masonic Homes	October 31, 2020 Consolidated	October 31, 2019 Total Consolidated Comparative Totals Only
Liabilities and net assets							
Current liabilities							
Accounts payable and accrued liabilities	\$ 329	\$ 5,450	\$ -	\$ 5,779	\$ -	\$ 5,779	\$ 2,772
Accrued payroll and benefits payable	312	3,070	-	3,382	-	3,382	2,622
Current portion of long term debt	3,467	51,895	-	55,362	-	55,362	5,359
Liability for funds held for residents, net	-	1,002	-	1,002	-	1,002	860
Intercompany debt	10,000	-	(10,000)	-	-	-	-
Related entities payable	2,205		(2,201)	4	<u>-</u>	4	32
Total current liabilities	16,313	61,417	(12,201)	65,529		65,529	11,645
Liability to beneficiaries of split-interest							
agreements	-	-	-	-	2,357	2,357	2,503
Long term debt, net	87,592	-	-	87,592	-	87,592	142,980
Liability for funds held for residents,net	373	-	-	373	-	373	403
Refundable advance fees	44,652	-	(6,480)	38,172	-	38,172	35,788
Deferred revenue from assigned assets	4,934	15,251	-	20,185	-	20,185	23,757
Total liabilities	153,864	76,668	(18,681)	211,851	2,357	214,208	217,076
Net (deficit) assets	(61,585)	830,852	<u> </u>	769,267	171,304	940,571	949,290
Total liabilities and net assets	\$ 92,279	\$ 907,520	\$ (18,681)	\$ 981,118	\$ 173,661	\$ 1,154,779	\$ 1,166,366

Masonic Homes of California and Subsidiaries Consolidating Statements of Activities and Changes in Net Assets Year Ended October 31, 2020 (With Summarized Comparative Information for the Year Ended October 31, 2019) (In Thousands)

		Without Donor Restrictions						With Donor Restrictions					
	Acacia Creek Union City		Masonic Homes		nination/ eclass		Total		asonic omes	October 31, 2020 Consolidated		Octo	ber 31, 2019 Total
		_										Co	onsolidated omparative Fotal Only
Public Support and Revenue				_		_		_				_	
Contributions	\$ -	\$	17	\$	-	\$	17	\$	420	\$	437	\$	2,750
Bequests and memorials	-		1,614		-		1,614		5,463		7,077		4,317
Amortization of deferred revenue from assigned assets	598	3	1,811		-		2,409		-		2,409		2,678
Amount received from pensions assigned by residents	-		5,548		-		5,548		-		5,548		5,572
Investment income	98		6,602		-		6,697		94		6,791		10,462
Net realized gain (loss) on investments	643		1,646		-		2,289		(88)		2,201		24,192
Net unrealized gain on equity investments	21		9,047		-		9,258		-		9,258		-
Fee for service	7,61		2,197		-		9,808		-		9,808		9,524
Health service revenue	-		7,168		(84)		7,084		-		7,084		6,973
Other income	1,008	3	5,058		-		6,066		-		6,066		7,069
Change in value of split-interest agreements	-		-		-		-		(691)		(691)		924
Net assets released from restriction			5,159				5,159		(5,159)				
Total public support and revenue	10,166	<u> </u>	45,867		(84)		55,949		39		55,988		74,461
Expenses													
Program													
Operation of Acacia Creek and Masonic Homes (including interest expense of \$2,038 and													
\$3,199 in 2020 and 2019, respectively)	10,652	<u> </u>	48,333		-		58,985		-		58,985		57,585
Masonic Outreach Services	-		6,181		-		6,181		-		6,181		5,563
Masonic Center for Youth and Families	-		4,099		-		4,099		-		4,099		3,976
Scholarship			61		-		61		-		61		114
Total program expenses	10,652	<u> </u>	58,674		-		69,326				69,326		67,238
Supporting services													
Marketing	472	2	-		(84)		388		-		388		429
Fundraising	-		952		-		952		-		952		990
Administration/shared services	1,102	<u> </u>	6,245				7,347				7,347		7,121
Total supporting services expenses	1,574	<u> </u>	7,197		(84)		8,687				8,687		8,540
Total expenses	12,226	<u> </u>	65,871		(84)		78,013				78,013		75,778

Masonic Homes of California and Subsidiaries Consolidating Statements of Activities and Changes in Net Assets (continued) Year Ended October 31, 2020 (With Summarized Comparative Information for the Year Ended October 31, 2019) (In Thousands)

		Without Donor	Restrictions		With Donor Restrictions		
	Acacia Creek Union City	Masonic Homes	Elimination/ Reclass	Total	Masonic Homes	October 31, 2020 Consolidated	October 31, 2019 Total Consolidated Comparative Total Only
(Deficit) excess of revenues over expenses before other changes in net assets	(2,060)	(20,004)	-	(22,064)	39	(22,025)	(1,317)
Net unrealized gain on investments	771	12,063		12,834	472	13,306	53,028
Change in net assets	(1,289)	(7,941)	-	(9,230)	511	(8,719)	51,711
Net assets at beginning of year	(60,296)	838,793		778,497	170,793	949,290	897,579
Net assets at end of year	\$ (61,585)	\$ 830,852	\$ -	\$ 769,267	\$ 171,304	\$ 940,571	\$ 949,290

Masonic Homes of California and Subsidiaries Consolidating Statements of Cash Flows Year Ended October 31, 2020 (With Summarized Comparative Information for the Year Ended October 31, 2019) (In Thousands)

				ear Ended oer 31, 2020			Octo	ear Ended ber 31, 2019
		a Creek – on City	Mas	onic Homes		Total	Co	nsolidated omparative otal Only
Cash flows from operating activities	_				_			
Contributions and bequests received	\$	-	\$	6,530	\$	6,530	\$	6,457
Net proceeds from assigned assets		59		(35)		24		2,513
Amounts received from pension assigned assets		-		5,548		5,548		5,572
Net proceeds from sale of resident assets		-		639		639		585
Investment income received		95		6,696		6,791		10,461
Fee for service		7,611		2,197		9,808		9,524
Health service revenue		-		7,168		7,168		7,043
Royalty and other income		292		4,625		4,917		5,712
Cash paid for expenses		(12,657)		(56,258)		(68,915)		(70,182)
Net proceeds from split-interest agreements, charitable gift annuity and pooled income fund				(13)		(13)		472
Net cash used in operating activities		(4,600)		(22,903)		(27,503)		(21,843)
Cash flows from investing activities								
Net proceeds from sales of investments		11,460		124,752		136,212		156,236
Purchase of investments		(5,521)		(52,954)		(58,475)		(106,638)
Purchase of property and equipment		(312)		(47,648)		(47,960)		(18,471)
Net cash provided by investing activities		5,627		24,150		29,777		31,127
Cash flows from financing activities								
Cash received from residents subject to refund		4,926		-		4,926		4,364
Deposits refunded to residents		(2,542)		-		(2,542)		(3,657)
Contributions restricted for long-term investments		-		982		982		608
Funds held for residents		-		36		36		(4)
Changes in other assets		(42)		-		(42)		(21)
Loan principal installment payment		(3,356)		(2,003)		(5,359)		(5,218)
Net cash used in financing activities		(1,014)		(985)		(1,999)		(3,928)
Net increase in cash		13		262		275		5,356
Cash, cash equivalents, and restricted cash, beginning of year		640		12,710		13,350		7,994
Cash, cash equivalents, and restricted cash, end of year	\$	653	\$	12,972	\$	13,625	\$	13,350
Supplemental cash flow information Interest paid	\$	1,015	\$	1,023	\$	2,038	\$	3,199
·								

Masonic Homes of California and Subsidiaries Consolidating Statements of Cash Flows (Continued) Year Ended October 31, 2020 (With Summarized Comparative Information for the Year Ended October 31, 2019) (In Thousands)

	Year Ended October 31, 2020							ear Ended ber 31, 2019
		ia Creek – ion City	Mas	onic Homes_	Total		Co	nsolidated mparative otal Only
Reconciliation of change in net assets to								
net cash used in operating activities								
Change in net assets	\$	(1,289)	\$	(7,430)	\$	(8,719)	\$	51,711
Adjustment to reconcile change in net assets to net cash								
used in operating activities								
Depreciation		2,712		5,426		8,138		8,181
Amortization of deferred revenue		(598)		(1,811)		(2,409)		(2,678)
Amortization due to death and withdrawals		(678)		(509)		(1,187)		(1,868)
Realized and unrealized gains on investments		(1,624)		(23,113)		(24,737)		(77,222)
Contributions restricted for long term investments		-		(982)		(982)		(608)
Changes in assets and liabilities								
Receivables, net		(9)		(65)		(74)		222
Prepaid expenses and other assets		(3,418)		447		(2,971)		(134)
Related entities receivable and payable		175		78		253		(1,891)
Assets held for sale		-		638		638		584
Assets held in trust		-		834		834		(263)
Funds held for residents		(30)		106		76		192
Accounts payable and accrued liabilities		100		3,665		3,765		(486)
Liability to beneficiaries of split interest agreements		-		(152)		(152)		(96)
Deferred revenue from assigned assets, net		59		(35)		24		2,513
Net cash used in operating activities	\$	(4,600)	\$	(22,903)	\$	(27,503)	\$	(21,843)

Masonic Homes of California and Subsidiaries Supplemental Schedule of Supporting Services Expenses (Unaudited) Years Ended October 31, 2020 and 2019 (In Thousands)

	 2020 nousands)	 2019 nousands)
General and Admin - shared service allocation Fund raising and development - shared service allocation	\$ 6,245 952	\$ 6,048 990
Masonic Homes general and administrative expenses Acacia Creek generaL and admin shared service allocation	7,197 1,102	7,038 1,073
Total allocation of general and administrative support to Masonic Homes and Acacia Creek Acacia Creek marketing expenses, net of elimination	 8,299 388	 8,111 429
Total general, administrative and marketing expenses	\$ 8,687	\$ 8,540



Masonic Homes of California Continuing Care Contract Annual Report Part 5

Table of Contents

RE	PORT OF INDEPENDENT AUDITORS	1
	Form 5-1, Long-Term Debt Incurred in Prior Fiscal Year	3
	Form 5-2, Long-Term Debt Incurred During Fiscal Year	4
	Form 5-3, Calculation of Long-Term Debt Reserve Amount	5
	Form 5-4, Calculation of Net Operating Expenses – Union City	6
	Form 5-4, Calculation of Net Operating Expenses – Covina	7
	Form 5-5, Annual Reserve Certification	8
sı	JPPLEMENTARY SCHEDULES	
	Form 5-4, Reconciliation	10
	Form 5-4, Reconciliation Schedule of Expenses	11
	Additional Disclosures	12
	Notes to Reserve Poports	12



Report of Independent Auditors

To the Board of Trustees

Masonic Homes of California (Nonprofit Corporation)

Report on the Financial Statements

We have audited the accompanying financial statements of Masonic Homes of California – Union City and Masonic Homes of California – Covina (Masonic Homes of California), which comprise the continuing care liquid reserve schedules, Form 5-1 through Form 5-5, as of and for the year ended October 31, 2020.

Management's Responsibility for the Financial Statements

Management is responsible for the preparation and fair presentation of these financial statements in accordance with the liquid reserve requirements of California Health and Safety Code Section 1792. Management is also responsible for the design, implementation, and maintenance of internal control relevant to the preparation and fair presentation of financial statements that are free from material misstatement, whether due to fraud or error.

Auditor's Responsibility

Our responsibility is to express an opinion on these financial statements based on our audit. We conducted our audit in accordance with auditing standards generally accepted in the United States of America. Those standards require that we plan and perform the audit to obtain reasonable assurance about whether the financial statements are free of material misstatement.

An audit involves performing procedures to obtain audit evidence about the amounts and disclosures in the financial statements. The procedures selected depend on the auditor's judgment, including the assessment of the risks of material misstatement of the financial statements, whether due to fraud or error. In making those risk assessments, the auditor considers internal control relevant to the entity's preparation and fair presentation of the financial statements in order to design audit procedures that are appropriate in the circumstances, but not for the purpose of expressing an opinion on the effectiveness of the entity's internal control. Accordingly, we express no such opinion. An audit also includes evaluating the appropriateness of accounting policies used and the reasonableness of significant accounting estimates made by management, as well as evaluating the overall presentation of the financial statements.

We believe that the audit evidence we have obtained is sufficient and appropriate to provide a basis for our audit opinion.

Opinion

In our opinion, the financial statements referred to above present fairly, in all material respects, the continuing care reserves of Masonic Homes of California as of and for the year ended October 31, 2020, in conformity with the liquid reserve requirements of California Health and Safety Code Section 1792.

Basis of Accounting

We draw attention to the basis of accounting used to prepare the financial statements. The financial statements are prepared by Masonic Homes of California on the basis of the liquid reserve requirements of California Health and Safety Code Section 1792, which is a basis of accounting other than accounting principles generally accepted in the United States of America, to meet the requirements of California Health and Safety Code Section 1792. Our opinion is not modified with respect to this matter.

Other Matter

Our audit was conducted for the purpose of forming an opinion on the financial statements, as a whole. The accompanying supplementary schedules of Form 5-4 Reconciliation, Form 5-4 Reconciliation Schedule of Expenses, Additional Disclosures, and Notes to Reserve Reports on pages 10 through 13, presented as supplementary schedules, are presented for the purpose of additional analysis and are not a required part of the basic financial statements. Such information is the responsibility of management and was derived from and relates directly to the underlying accounting and other records used to prepare the financial statements. The information has been subjected to the auditing procedures applied in the audit of financial statements, and certain additional procedures, including comparing and reconciling such information directly to the underlying accounting and other records used to prepare the financial statements, or to the financial statements themselves, and other additional procedures in accordance with auditing standards generally accepted in the United States of America. In our opinion, the supplementary information is fairly stated in all material respects in relation to the financial statements, taken as a whole.

Restriction on Use

Our report is intended solely for the information and use of the Board of Directors and management of Masonic Homes of California and for filing with the California Department of Social Services, and is not intended to be, and should not be, used by anyone other than these specified parties.

San Francisco, California

Moss adams LCP

February 24, 2021

FORM 5-1 LONG-TERM DEBT INCURRED IN A PRIOR FISCAL YEAR (Including Balloon Debt)

	(a)	(b)	(c)	(d) Credit Enhancement	(e)
Long-Term		Principal Paid	Interest Paid	Premiums Paid	Total Paid
Debt Obligation	Date Incurred	During Fiscal Year	During Fiscal Year	in Fiscal Year	(columns (b) + © + (d))
1	08/15/16	\$2,002,998	\$1,023,436		\$3,026,434
2					\$0
3					\$0
4					\$0
5					\$0
6					\$0
7					\$0
8					\$0
		TOTAL:	\$1,023,436	\$0	\$3,026,434

(Transfer this amount to Form 5-3, Line 1)

NOTE: For column (b), do not include voluntary payments made to pay down principal.

PROVIDER: Masonic Homes of California

FORM 5-2 LONG-TERM DEBT INCURRED DURING FISCAL YEAR (Including Balloon Debt)					
	(a)	(b)	(c)	(d) Number of	(e) Reserve Requirement
Long-Term Debt Obligation	Date Incurred	Total Interest Paid During Fiscal Year	Amount of Most Recent Payment on the Debt	Payments over next 12 months	(see instruction 5) (columns (c) x (d))
2		<u> </u>	+		\$0 \$0
3					\$0
4					\$0
5					\$0
6			<u> </u>		\$0 \$0
7 8			1		\$0
٥		<u> </u>	 		\$0
	TOTAL:	\$0	\$0	0	ΨΘ
NOTE: For column (b), do not include voluntary payments made to pay down principal.					(Transfer this amount to Form 5-3, Line 2)
PROVIDER: Masonic Homes of California					

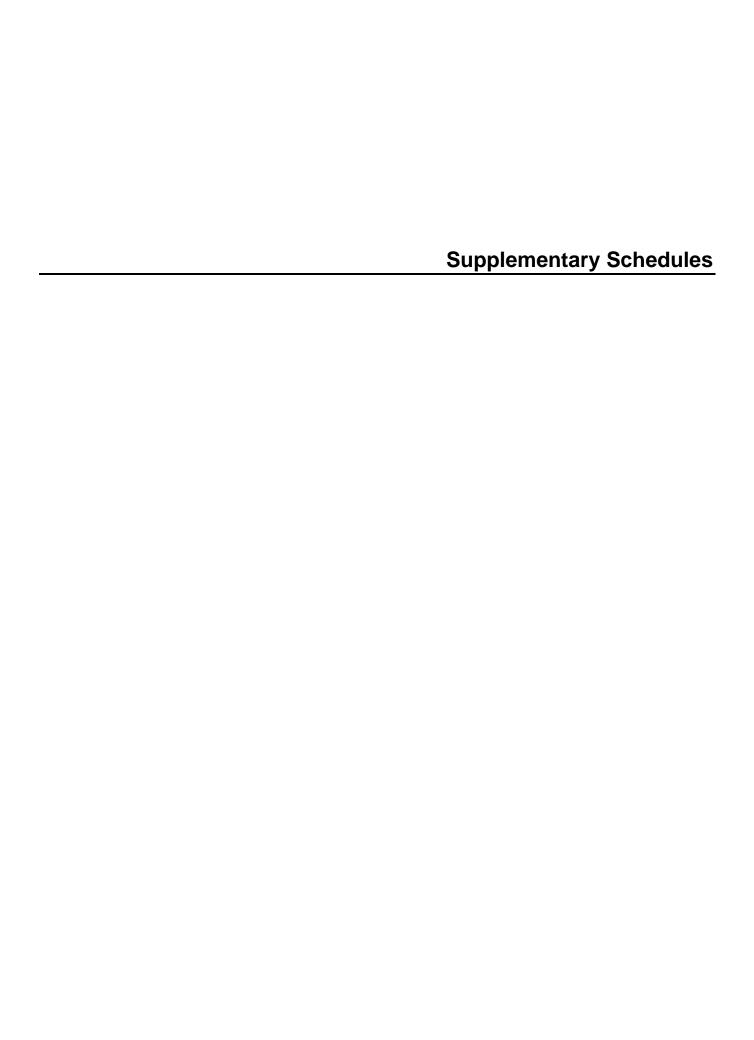
	FORM 5-3 CALCULATION OF LONG-TERM DEBT RESERVE AMOUNT	
Line	CALCULATION OF LONG-TERM DEBT RESERVE AMOUNT	TOTAL
[1]	Total from Form 5-1 bottom of Column (e)	\$3,026,434
[2]	Total from Form 5-2 bottom of Column (e)	\$0
[3]	Facility leasehold or rental payment paid by provider during fiscal year (including related payments such as lease insurance)	\$0
[4]	TOTAL AMOUNT REQUIRED FOR LONG-TERM DEBT RESERVE:	\$3,026,434
PROVIDER:	Masonic Homes of California	

	FORM 5-4 CALCULATION OF NET OPERATING EXPENSES		
Line		Amounts	TOTAL
[1]	Total operating expenses from financial statements		\$46,200,322
[2]	Deductions:		
	[a] Interest paid on long-term debt (see instructions)	\$1,023,436	
	[b] Credit enhancement premiums paid for long-term debt (see instructions)	\$0_	
	[c] Depreciation	\$4,118,532	
	[d] Amortization	\$0_	
	[e] Revenues received during the fiscal year for services to persons who did not have a continuing care contract	\$2,100,838	
	[f] Extraordinary expenses approved by the Department	\$0	
[3]	Total Deductions	_	\$7,242,806
[4]	Net Operating Expenses		\$38,957,516
[5]	Divide Line 4 by 365 and enter the result.		\$106,733
[6]	Multiply Line 5 by 75 and enter the result. This is the provider's operating exp	ense reserve amount.	\$8,004,975
PROVIDER:	Masonic Homes of California		
COMMUNITY:	Union City		

FORM 5-4 CALCULATION OF NET OPERATING EXPENSES				
Line		Amounts	TOTAL	
[1]	Total operating expenses from financial statements		\$9,330,053	
[2]	Deductions:			
	[a] Interest paid on long-term debt (see instructions)	\$0		
	[b] Credit enhancement premiums paid for long-term debt (see instructions)	\$0		
	[c] Depreciation	\$1,248,126		
	[d] Amortization	\$0		
	[e] Revenues received during the fiscal year for services to persons who did not have a continuing care contract	\$96,275		
	[f] Extraordinary expenses approved by the Department	\$0		
[3]	Total Deductions		\$1,344,401	
[4]	Net Operating Expenses		\$7,985,652	
[5]	Divide Line 4 by 365 and enter the result.		\$21,878	
[6]	Multiply Line 5 by 75 and enter the result. This is the provider's operating exp	ense reserve amount.	\$1,640,850	
PROVIDER:	Masonic Homes of California			
COMMUNITY:	Covina			

Masonic Homes of California Form 5-5, Annual Reserve Certification

	ANNUA	FORM 5-5 L RESERVE CERTIFIC	ATION		
Provider Name:	Masonic Homes of California				
Fiscal Year Ended:	10/31/2020 debt service reserve and operatir	na evnence recerve real	uirements as of and for		
the period ended	10/31/2020	ig expense reserve requ		ce with	those requirements.
Our liquid reserve requi are as follows:	rements, computed using the aud	dited financial statement	ts for the fiscal year,		
F41	Dali Orașia Barrara Arranal		Amount	. 404	
[1]	Debt Service Reserve Amount		\$3,026		
[2]	Operating Expense Reserve Ar		\$9,645		
[3]	Total Liquid Reserve Amount	:	\$12,672	.,259	
Qualifying assets suffici	ent to fulfill the above requiremen	nts are held as follows:		Amou ue at e	nt end of quarter)
	Qualifying Asse	et Description	Debt Service Reserve	_	Operating Reserve
[4]	Cash and Cash Equivalents		\$0	_	\$11,969,803
[5]	Investment Securities		\$3,026,434	_	\$703,360,644
[6]	Equity Securities		\$0	_	\$0
[7]	Unused/Available Lines of Cred	dit	\$0	_	\$0
[8]	Unused/Available Letters of Cre	edit	\$0	_	\$0
[9]	Debt Service Reserve		\$0		(not applicable)
[10]	Other:		\$0	_	\$0
	(describe qualifying asset)				
	Total Amount of Qualifying A Listed for Reserve Obligation		\$3,026,434	[12]_	\$715,330,447
	Reserve Obligation Amount:	[13]	\$3,026,434	[14]_	\$9,645,825
	Surplus/(Deficiency):	[15]	\$0	[16]_	\$705,684,622
Other reserve funds des	signated for capital development Operating and capital reserve for Uninsured risk fund Advanced care reserve fund Strategic reserve fund		ured risk, and strategic init	_	\$ 14,847,000 14,404,000 1,792,000 1,014,000
Signature: DocuSigne	d by:			_	\$ 32,057,000
Thomas	(Date:_	2/24/2021
(Authorized Representa	itive)				
Chief Financial Officer					
(Title)					



RECONCILIATION TO STATEMENT OF ACTIVITIES AND CHANGES IN NET ASSETS AND RECONCILIATION TO CASH FLOW

Form 5-4 to Statement of Changes in Financial Position

Revenues received during the fiscal year	ır	
for services to residents who did not		
have continuing care contracts	Form 5-4, line 2e (Union City)	\$ 2,100,838
	Form 5-4, line 2e (Covina)	96,275
Fee for Service Revenue from		
Statement of Activities and Change	s in Net Assets	\$ 2,197,113
Form 5-4 to Statement of Cash Flows		
Revenues received during the fiscal year for services to residents who did not	ır	
have continuing care contracts	Form 5-4, line 2e (Union City) Form 5-4, line 2e (Covina)	\$ 2,100,838 96,275
Fee for Service Revenue from Statem	ent of Cash Flows	\$ 2,197,113
Depreciation expense	Form 5-4, line 2c (Union City)	\$ 4,118,532
·	Form 5-4, line 2c (Covina)	1,248,126
	Masonic Center for Youth and Families (MCYAF)	59,485
Depreciation Expense from Statemen	t of Cash Flows	\$ 5,426,143

Masonic Homes of California Form 5-4, Reconciliation Schedule of Expenses For the Year Ended October 31, 2020

	Union City Total		Covina Total		ral Office Fotal	Total
Form 5-4 to Statement of Changes in Financial Posi	tion					
EXPENSES:						
Salaries and wages	\$ 17,728,198	\$	2,756,897	\$	-	\$ 20,485,095
Resident care and services	6,887,912		1,113,329		-	8,001,241
Depreciation (Form 5-4 line 2-c)	4,118,532		1,248,126		-	5,366,658
Employee benefits	3,820,532		705,301		-	4,525,833
Utilities, maintenance and facility expenses	1,797,294		697,388		-	2,494,682
Payroll taxes	1,171,210		189,285		-	1,360,495
Pension plan contributions	1,152,948		169,261		-	1,322,209
Insurance	833,578		250,841		-	1,084,419
Interest paid on long-term debt (Form 5-4 line 2-a)	1,023,436		-		-	1,023,436
Operating supplies and services	774,911		209,250		-	984,161
Other professional fees	473,856		119,253		-	593,109
Property taxes	271,120		49,284		-	320,404
Dues, licenses and permit	206,392		28,135		-	234,527
Legal fees	56,462		98,908		-	155,370
Miscellaneous expenses	119,165		33,889		-	153,054
Audit and tax fees	83,901		24,195		-	108,096
Travel	47,720		16,635		-	64,355
Information technology	46,249		8,967			55,216
Total Operating Expense	40,613,415		7,718,945		-	48,332,360
Shared Services	5,586,907		1,611,108			 7,198,015
Grand Total						
(Form 5-4 line 1)	\$ 46,200,322	\$	9,330,053	\$	-	55,530,375
Reconciliation to audited FS: Add: Nonresident assistance - Masonic Outreach Servi Add: Masonic Center for Youth and Families (MCYAF) Add: Scholarships (subtracted for purpose of CCRC rep	expenses (subtracted	l for pu	rpose of CCRC	reporting	g)	6,180,716 4,099,253 60,993
Total Expenses from Statement of Activities and Ch	nanges in Net Assets	6				\$ 65,871,337

Administration expense is allocated to the two programs based on resident census.

Masonic Homes of California Additional Disclosures

Additional Disclosures - H & SC Sections 1790(a)(2) and (3) - Reserves

Investment securities for debt service reserve Investment securities for operating reserve Investment securities - Form 5-5, line 5	\$ \$	3,026,434 703,360,644 706,387,078
The following identified reserves at BNY Mellon Uninsured risk fund Operating and capital reserve fund (Future capital expenditures) Advance care reserve fund Strategic reserve fund (Future Board strategic initiatives)	\$	14,404,000 14,847,000 1,792,000 1,014,000
Investment reserves at BNY Mellon Investment - unrestricted Investments, at fair value from Statement of Financial Position	<u> </u>	32,057,000 706,387,078 738,444,078
UC census as of 10/31/20 COV census as of 10/31/20 UC net operating expenses COV net operating expenses	\$ \$	222 62 38,957,516 7,985,652
Per capita costs of operation for UC Per capita costs of operation for COV	\$ \$	175,484 128,801

Masonic Homes of California Notes to Reserve Reports

NOTE 1 - BASIS OF ACCOUNTING

The accompanying continuing care liquid reserve reports have been prepared in accordance with the provisions of Health and Safety Code Section 1792 administered by the State of California Department of Social Services, and are not intended to be a complete presentation of Masonic Homes of California's assets, liabilities, revenues, and expenses.

Masonic Homes of California Continuing Care Contract Annual Report Part 6

Date Prepared: 02/16/2021

Continuing Care Retirement Community Disclosure Statement General Information

FACILITY NAME: Mason							
ADDRESS: 34400 Mission	on Blvd, Ur	ion City CA			ZIP CODE: 94587	PHONE: 510-4	71-3434
PROVIDER NAME:					FACILITY OPER	ATOR:	
RELATED FACILITIES:					RELIGIOUS AFFILIA	TION: Non-denomina	tional
YEAR	# OF	☑ SIN	IGLE 🛮 MULTI-				OPPING CTR:
OPENED: 1898	ACRES: 10	<u>)5 </u>	ORY STORY	OTHER: _	* * * * * * * * *	MILES T	O HOSPITAL:
	* * * * *			* * * * * * *			* * * * * * * * * * * *
NUMBER OF UNITS:	ADADTI		IAL LIVING		HEALTH (
		IENTS — STUDI			ASSISTED LIVING: 8		
		ENTS — 1 BDR			SKILLED NURSING: 1		
		ENTS — 2 BDR		<u> </u>	SPECIAL CARE: 8	<u> </u>	
	(0	TTAGES/HOUSE	S:	DES	CRIPTION: >		
RLU OCO	CUPANCY (9	⁄o) AT YEAR EN	D: 68%	>	* * * * * * * * * * *	* * * * * * * * * * *	* * * * * * * * * * * *
TYPE OF OWNERSHIP		OT-FOR-PROFI			EDITED?: 🗆 YES 🗆 N		
FORM OF CONTRACT:	□ (ONTINUING CA	DE 🗀	LIFE CARE	☑ ENTRANCE FE		OR SERVICE
(Check all that apply)		SSIGNMENT OF		EQUITY	☐ MEMBERSHIP		
(Check un mui uppry)	Y A	JJIUMIMLNI UI	ADDLID 🖭	LQUIII	☐ WEWDEKSIIII	₩ KLNI	AL
REFUND PROVISIONS	: (Check al	l that apply)	☑90 % ☑75 %	☑50 % ☑	FULLY AMORTIZED 🗵	OTHER: Prorated to 0	0%
RANGE OF ENTRANCE	FEES: \$_	5,281	_ \$_62,758		LONG-TERM CAR	E INSURANCE REQI	JIRED? 🗆 YES 🖿 NO
HEALTH CARE BENEFI	TS INCLU	DED IN CON	TRACT: Assign	nment of Assets	S Option Only		
ENTRY REQUIREMENT	Γ S: ΜΙΝ. Α	(GE: <u>60</u>	PRIOR PROFESSI	ON:		OTHER: Mason/Wid	ow/Mother
RESIDENT REPRESENT	ATIVE(S)	TO, AND RE	SIDENT MEMBE	R(S) ON, THE	BOARD (briefly describe pro-	vider's compliance and residents	'role): >
> see attached							
* * * * * * * * * * * *	* * * * * *	* * * * * *	* * * * * * * *	* * * * * * *	* * * * * * * * * * *	* * * * * * * * * * *	* * * * * * * * * * * *
			FACILITY S	ERVICES AND	AMENITIES		
COMMON AREA AME	NITIES	<u> AVAILABLE</u>	FEE FOR SERVICE	SERVI	CES AVAILABLE	INCLUDED IN FEE	FOR EXTRA CHARGE
BEAUTY/BARBER SHOP		✓	V	HOUSEKEEPIN	G (4TIMES/MONTH)	✓	
BILLIARD ROOM		✓	V	MEALS (3		<u> </u>	
BOWLING GREEN				SPECIAL DIETS	•	<u></u>	┌
CARD ROOMS			<u> </u>			_	_
CHAPEL		$\overline{\square}$	<u></u>	24-HOUR EME	RGENCY RESPONSE		✓
COFFEE SHOP				ACTIVITIES PR			
CRAFT ROOMS		✓			EXCEPT PHONE	✓	✓
EXERCISE ROOM		<u>.</u>		APARTMENT N			✓
GOLF COURSE ACCESS				CABLE TV	IAIITEITAITCE		<u>.</u>
LIBRARY				LINENS FURNI	CHEU	<u>.</u>	
PUTTING GREEN				LINENS LAUNI		abla	 ✓
		 ✓					 ✓
SHUFFLEBOARD		✓		MEDICATION A		✓	7
SPA	,	V		NURSING/WEL			 ✓
SWIMMING POOL-INDOOR				PERSONAL HO			7
SWIMMING POOL-OUTDO	UK				TION-PERSONAL		✓
TENNIS COURT					TION-PREARRANGED		
WORKSHOP		$\overline{\checkmark}$		OTHER			
OTHER Parking/GiftShop/General St	ore/Loage Rm	✓	✓				

All providers are required by Health and Safety Code section 1789.1 to provide this report to prospective residents before executing a deposit agreement or continuing care contract, or receiving any payment. Many communities are part of multi-facility operations which may influence financial reporting. Consumers are encouraged to ask questions of the continuing care retirement community that they are considering and to seek advice from professional advisors.

OTHER CCRCs Masonic Homes of California	LOCATION (City, State) Union City, CA	PHONE (with area code) 510-471-3434
Masonic Homes of California	Covina, CA	626-251-2200
MULTI-LEVEL RETIREMENT COMMUNITIES	LOCATION (City, State)	PHONE (with area code)
Masonic Homes of California	Union City, CA	510-471-3434
Masonic Homes of California	Covina, CA	626-251-2200
FREE-STANDING SKILLED NURSING	LOCATION (City, State)	PHONE (with area code)
SUBSIDIZED SENIOR HOUSING	LOCATION (City, State)	PHONE (with area code)

			2017		2018	20	19		2020
ICOME FROM ONGOI	NG OPERATIONS								
PERATING INCOME Accluding amortization of	antranco foo incomol	¢ 1	7,251,368	\$20,08	94 679	\$20,754,98	21	¢10.0	36,649
•	·	<u>Φ1</u>	17,231,300	φ20,00	54,076	\$20,754,90	01	<u> </u>	30,049
SS OPERATING EXPE			10 007 000	** ** ** ** ** ** ** **	05.745	#40.004.4		D (40	4.40.004)
cluding depreciation, a	mortization, and inter	est) <u>\$4</u>	18,067,980	\$44,02	25,745	\$46,931,15	o/	\$(49,	140,281)
ET INCOME FROM OP	PERATIONS	\$(30,546,612)	\$(23,9	941,067)	\$(26,176,2	(66)	\$(29,	203,632)
SS INTEREST EXPENS	SE .	\$1	,133,185	\$1,096	6,287	\$1,058,878	3	\$(1,0	23,436)
US CONTRIBUTIONS		\$5	554,424	\$847,8	893	\$2,730,578	3	\$ 432	,727
US NON-OPERATING	•	ES)							
ccluding extraordinary i	tems)	<u>\$1</u>	15,742,591	\$44,47	78,806	\$33,859,53	38	\$8,28	38,424
ET INCOME (LOSS) BE									
ES, DEPRECIATION A	AND AMORTIZATIO	N \$8	84,617,218	\$20,28	89,345	\$9,354,972	2	\$(21	505,917)
T CASH FLOW FROM	ENTRANCE FEES								
tal Deposits Less Refun	ds)	\$2	2,128,376	\$2,123	3,262	\$2,597,30	1	\$(35	293)
* * * * * * * * * *	* * * * * * * * * * * *	* * * *	* * * * * * * * *			* * * * * *	* * * * *	* * * * *	* * * *
	OUTS	TANDI	NG INTER		DATE OF		TE OF		
LENDER	OUTS	TANDIN LANCE		<u> </u>	DATE OF ORIGINATION 08/15/2016		URITY		PERIOD
LENDER k of America N.A.	OUTS BA \$51,894,5	TANDIN LANCE 555 * * * * formulas	1.9% * * * * * * * * * * * * * * * * * * *	<u> </u>	ORIGINATION	MAT	URITY		PERIOD
LENDER ak of America N.A.	OUTS: BA \$51,894,5	TANDIN LANCE 555 * * * * * formulas CAC Ma	NG INTER RAT 1.9% * * * * * * * * * * * * * * * * * * *	<u>0</u>	ORIGINATION	MAT 08/21/20	URITY	25 yea	* * * *
k of America N.A.	OUTS: BA \$51,894,5	TANDIN LANCE 555 * * * * formulas	NG INTER RAT 1.9% * * * * * * * * * * * * * * * * * * *	<u> </u>	ORIGINATION 08/15/2016	MAT	URITY	25 yea	PERIOD
LENDER k of America N.A. * * * * * * * * * * NANCIAL RATIOS (Se	OUTS: BA \$51,894,5	TANDIN LANCE 555 * * * * * formulas CAC Ma	NG INTER RAT 1.9% * * * * * * * * * * s) edians tile	<u>0</u>	ORIGINATION	MAT 08/21/20	URITY	25 yea	* * * *
LENDER k of America N.A. * * * * * * * * * * NANCIAL RATIOS (se	* * * * * * * * * * * * * * * * * * *	TANDIN LANCE 555 * * * * * formulas CAC Ma	* * * * * * * * * * * * * * * * * * *	<u>0</u>	ORIGINATION 08/15/2016	MAT 08/21/20	# * * * *	25 yea * * * * *	* * * *
LENDER Ik of America N.A. * * * * * * * * * * NANCIAL RATIOS (see EBT TO ASSET RATIO PERATING RATIO EBT SERVICE COVERA	OUTS BA \$51,894,5 * * * * * * * * * * e next page for ratio f 2017 C 50 th (6	TANDIN LANCE 555 * * * * * formulas CAC Ma	* * * * * * * * * * * * * * * * * * *	<u>0</u>	ORIGINATION 08/15/2016	MAT 08/21/20 * * * * * * *	* * * * *	25 yea * * * * * 0 2.47	* * * *
LENDER Ik of America N.A. * * * * * * * * * * NANCIAL RATIOS (SEED TO ASSET RATIO PERATING RATIO EBT SERVICE COVERA	OUTS BA \$51,894,5 * * * * * * * * * * e next page for ratio f 2017 C 50 th (6	TANDIN LANCE 555 * * * * * formulas CAC Ma	1.9% 1.9% 1.9% 1.9% 1.9% 1.9% 1.9% 1.98 1.98 1.98	<u>0</u>	ORIGINATION 08/15/2016	MAT 08/21/20 * * * * * * *	* * * * *	25 yea * * * * * 0 2.47 N/A	* * * *
LENDER ak of America N.A. * * * * * * * * * * * NANCIAL RATIOS (se EBT TO ASSET RATIO PERATING RATIO EBT SERVICE COVERA AYS CASH ON HAND * * * * * * * * * * * *	OUTS BA \$51,894,5 * * * * * * * * * * * * e next page for ratio f 2017 C 50 th (C	TANDIN LANCE 555 * * * * * formulas CAC Mo Percen optional	* * * * * * * * * * * * * * * * * * *	2018	0.06 2.01 N/A 6,226	MAT 08/21/20 * * * * * * *	# * * * * * * * * * * * * * * * * * * *	0 2.47 N/A \$5,574	* * * *
LENDER k of America N.A. ********* NANCIAL RATIOS (see SET SERVICE COVERANCE COVERA	OUTS BA \$51,894,5 * * * * * * * * * * * e next page for ratio f 2017 C 50 th (A AGE RATIO RATIO * * * * * * * * * * * Y SERVICE FEES (AVE 2017	* * * * formulas CAC Me Percen poptional * * * * erage Fe	* * * * * * * * * * * * * * * * * * *	2018	0.06 2.01 N/A 6,226		* * * * * * * * * * * * * * * * * * *	25 yea * * * * * 0 2.47 N/A	* * * * * 2020
LENDER k of America N.A. ********* NANCIAL RATIOS (se BT TO ASSET RATIO ERATING RATIO BT SERVICE COVERA LYS CASH ON HAND ********* STUDIO	OUTS BA \$51,894,5 * * * * * * * * * * * * e next page for ratio f 2017 C 50 th (a) AGE RATIO RATIO * * * * * * * * * * * * 2017 \$3,609	* * * * * formulas CAC Ma Percen poptional * * * * * erage Fe % 3%	* * * * * * * * * * * * * * * * * * *	2018 2018	0RIGINATION 08/15/2016 0.06 2.01 N/A 6,226 1 * * * * * * * * * * 2019 \$3,829	* * * * * * * * * * * * * * * * * * *	# * * * * * * * * * * * * * * * * * * *	0 2.47 N/A \$5,574 * * * * *	* * * * * 2020 * * * * * 3%
LENDER k of America N.A. * * * * * * * * * NANCIAL RATIOS (SE BT TO ASSET RATIO ERATING RATIO BT SERVICE COVERA YS CASH ON HAND * * * * * * * * * STORICAL MONTHLY STUDIO ONE BEDROOM	OUTS BA \$51,894,5 * * * * * * * * * * * e next page for ratio f 2017 C 50 th (A AGE RATIO RATIO * * * * * * * * * * * Y SERVICE FEES (Ave 2017 \$3,609 \$5,546	* * * * * formulas CAC Me Percen foptional * * * * * erage Fe % 3% 3%	* * * * * * * * * * * * * * * * * * *	2018 2018 * * * * * * * entage) % 3%	0.06 2.01 N/A 6,226 \$3,829 \$5,883	* * * * * * * * * * * * * * * * * * *	# * * * * * * * * * * * * * * * * * * *	0 2.47 N/A \$5,574 * * * * *	* * * * * 2020 * * * * * % 3% 3%
LENDER k of America N.A. * * * * * * * * * NANCIAL RATIOS (se BT TO ASSET RATIO ERATING RATIO BT SERVICE COVERA YS CASH ON HAND * * * * * * * * * STORICAL MONTHLY STUDIO ONE BEDROOM TWO BEDROOM	OUTS BA \$51,894,5 * * * * * * * * * * * * e next page for ratio f 2017 C 50 th (A C AGE RATIO RATIO * * * * * * * * * * * * 2017 \$3,609 \$5,546 N/A	* * * * * erage Fe % 3% N/A	1.9% 1.9% 1.9% 1.9% 1.9% 1.9% 1.98 N/A 6,369 1.98 83,717 \$5,712 N/A	2018 * * * * * * entage) % N/A	0.06 2.01 N/A 6,226 \$5,883 N/A	2019 * * * * * * * % 3% 3% N/A	* * * * * * * * * * * * * * * * * * *	0 2.47 N/A \$5,574 * * * * *	* * * * * 2020 * * * * * % 3% 3% N/A
LENDER k of America N.A. ********* NANCIAL RATIOS (se BT TO ASSET RATIO ERATING RATIO BT SERVICE COVERA YS CASH ON HAND STUDIO ONE BEDROOM TWO BEDROOM COTTAGE/HOUSE	OUTS BA \$51,894,5 * * * * * * * * * * * * e next page for ratio f 2017 Co 50 th (a) AGE RATIO RATIO * * * * * * * * * * * * Y SERVICE FEES (Av. 2017 \$3,609 \$5,546 N/A N/A	* * * * * formulas CAC Ma Percen optional * * * * erage Fe % 3% 3% N/A N/A	INTER RAT	2018 2018 * * * * * * * entage) % N/A N/A	0.06 2.01 N/A 6,226 \$3,829 \$5,883 N/A N/A	* * * * * * * * * * * * * * * * * * *	* * * * * * * * * * * * * * * * * * *	0 2.47 N/A \$5,574 * * * * *	* * * * * 2020 * * * * * 3% 3% N/A N/A
LENDER k of America N.A. A * * * * * * * * * * NANCIAL RATIOS (se EBT TO ASSET RATIO EBT SERVICE COVERA AYS CASH ON HAND STUDIO ONE BEDROOM TWO BEDROOM TWO BEDROOM COTTAGE/HOUSE ASSISTED LIVING	# * * * * * * * * * * * * * * * * * * *	* * * * * * erage Fe	* * * * * * * * * * * * * * * * * * *	2018 2018 * * * * * * * entage) % N/A N/A N/A 3%	0.06 2.01 N/A 6,226 \$3,829 \$5,883 N/A N/A \$270 per day	* * * * * * * * * * * * * * * * * * *	# * * * * * * * * * * * * * * * * * * \$3,944 \$6,060 N/A N/A \$279 pe	25 yea * * * * * 0 2.47 N/A \$5,574 * * * * *	# * * * * 2020 * * * * * // 3% N/A N/A 3%
EBT TO ASSET RATIO PERATING RATIO EBT SERVICE COVERA AYS CASH ON HAND ******** STUDIO ONE BEDROOM TWO BEDROOM COTTAGE/HOUSE ASSISTED LIVING SKILLED NURSING	OUTS BA \$51,894,5 * * * * * * * * * * * * e next page for ratio f 2017 C 50 th (// AGE RATIO RATIO * * * * * * * * * * * Y SERVICE FEES (Av. 2017 \$3,609 \$5,546 N/A N/A N/A \$255 per day \$291 per day	* * * * * formulas CAC Ma Percen optional * * * * erage Fe % 3% 3% N/A N/A	INTER RAT	2018 2018 * * * * * * * entage) % N/A N/A	0.06 2.01 N/A 6,226 \$3,829 \$5,883 N/A N/A	* * * * * * * * * * * * * * * * * * *	* * * * * * * * * * * * * * * * * * *	0 2.47 N/A \$5,574 * * * * *	* * * * * 2020 * * * * * 0/0 3% 3% N/A N/A

FINANCIAL RATIO FORMULAS

LONG-TERM DEBT TO TOTAL ASSETS RATIO

Long-Term Debt, less Current Portion
Total Assets

OPERATING RATIO

Total Operating Expenses

- Depreciation Expense
- Amortization Expense

Total Operating Revenues — Amortization of Deferred Revenue

DEBT SERVICE COVERAGE RATIO

Total Excess of Revenues over Expenses
+ Interest, Depreciation, and Amortization Expenses
Amortization of Deferred Revenue + Net Proceeds from Entrance Fees
Annual Debt Service

DAYS CASH ON HAND RATIO

Unrestricted Current Cash & Investments
+ Unrestricted Non-Current Cash & Investments

(Operating Expenses — Depreciation — Amortization)/365

NOTE: These formulas are also used by the Continuing Care Accreditation Commission. For each formula, that organization also publishes annual median figures for certain continuing care retirement communities.

Date Prepared: 02/16/2021

Continuing Care Retirement Community Disclosure Statement General Information

FACILITY NAME: Masonic Homes	of California					
ADDRESS: 1650 E Old Badillo Str	eet, Covina CA			ZIP CODE: 91724	PHONE: 626-25	51-2200
PROVIDER NAME:				FACILITY OPERAT	0R: Judy Figueroa	
RELATED FACILITIES:				RELIGIOUS AFFILIATI	0N: Non-denominat	tional
YEAR # OF	☑ SIN	NGLE ☑ MULTI-		•	MILES TO SHO	OPPING CTR:
OPENED: 1990 ACRES: 3	<u>33 </u>	ORY STORY	OTHER:	* * * * * * * * * * * *	MILES TO	O HOSPITAL:
			* * * * * * * *			
NUMBER OF UNITS:		<u>IAL LIVING</u>		<u>HEALTH CA</u>	<u>re</u>	
	MENTS — STUDI			ASSISTED LIVING: 25		
	MENTS — 1 BDR			SKILLED NURSING:		
	MENTS — 2 BDR			SPECIAL CARE:		
((OTTAGES/HOUSE	:S:		RIPTION: >		
RLU OCCUPANCY ((%) AT YEAR EN	D: 89.3%	>			
TYPE OF OWNERSHIP:	NOT-FOR-PROFI	T □ FOR-PRO	JFII ACCREL	OITED?: 🗆 YES 🗖 NO	ВҮ:	
FORM OF CONTRACT.	CONTINUING CA	RE 🗆	LIFE CARE	☑ ENTRANCE FEE	☑ FEE F(OD CEDVICE
	ASSIGNMENT OF		EQUITY	☐ MEMBERSHIP	☑ RENTA	
(Check all that apply)	ASSIGNMENT OF	ASSEIS 🔼	EQUIT	☐ WEWDEKSHIP	∠ KENIA	AL .
REFUND PROVISIONS: (Check a	all that apply)	☑90 % ☑ 75%	☑50% ☑F	ULLY AMORTIZED 🗹 C)THER: 100%	
DANCE OF ENTRANCE FEEC.	. 0	r O		LONG TERM CARE	INCUDANCE DEGU	INFRA DVEC BAIA
RANGE OF ENTRANCE FEES: \$		\$		LUNG-TERM CARE	INSUKANCE KEQU	IKED! — YES — NO
HEALTH CARE BENEFITS INCL	UDED IN CON	TRACT: Assign	nment of Assets (Option Only		
ENTRY REQUIREMENTS: MIN.	AGE: 60	PRIOR PROFESSI	ON:	0	THER: Mason/Wido	ow/Mother
RESIDENT REPRESENTATIVE(S						
>	, -,		(-, - ,		<u> </u>	
<u></u>						
* * * * * * * * * * * * * * * * *	* * * * * * *		* * * * * * * * *	* * * * * * * * * * * * * * * * * * *		* * * * * * * * * *
COMMON ADEA AMENITIES	AVALLADIE		ERVICES AND A		INCLUDED IN FEE	FOR EVERA CHARCE
COMMON AREA AMENITIES	·	FEE FOR SERVICE		ES AVAILABLE	INCLUDED IN FEE	FOR EXTRA CHARGE
BEAUTY/BARBER SHOP BILLIARD ROOM				(4 TIMES/MONTH)		
BOWLING GREEN			MEALS (3 /D SPECIAL DIETS /	*		
		片	SPECIAL DIEIS	AVAILADLE		
CARD ROOMS Chapel	_	H	24 HOLLD EMEDI	GENCY RESPONSE		
COFFEE SHOP	님		ACTIVITIES PRO			
CRAFT ROOMS		片	ALL UTILITIES E			
EXERCISE ROOM	✓		APARTMENT MA		✓	
GOLF COURSE ACCESS		H	CABLE TV	IINTENANCE		
LIBRARY		H	LINENS FURNISI	זנט	<u> </u>	
PUTTING GREEN			LINENS FURNIS			
SHUFFLEBOARD	□		MEDICATION M		<u> </u>	✓
SPA	✓		NURSING/WELL			
SWIMMING POOL-INDOOR			PERSONAL HOM		<u> </u>	
SWIMMING POOL-INDOOR			TRANSPORTATION			
TENNIS COURT				ON-PREARRANGED		
WORKSHOP			OTHER	ON'I KLAKKANULU		
OTHER Parking/GiftShop/General Store/Lodge Rm			OTHER		Ц	Ц

All providers are required by Health and Safety Code section 1789.1 to provide this report to prospective residents before executing a deposit agreement or continuing care contract, or receiving any payment. Many communities are part of multi-facility operations which may influence financial reporting. Consumers are encouraged to ask questions of the continuing care retirement community that they are considering and to seek advice from professional advisors.

OTHER CCRCs Masonic Homes of California	LOCATION (City, State) Union City, CA	PHONE (with area code) 510-471-3434
Masonic Homes of California	Covina, CA	626-251-2200
MULTI-LEVEL RETIREMENT COMMUNITIES	LOCATION (City, State)	PHONE (with area code)
Masonic Homes of California	Union City, CA	510-471-3434
Masonic Homes of California	Covina, CA	626-251-2200
FREE-STANDING SKILLED NURSING	LOCATION (City, State)	PHONE (with area code)
SUBSIDIZED SENIOR HOUSING	LOCATION (City, State)	PHONE (with area code)

INCOME PROM ANACH		_	2017	_	2018	20)19		2020
NCOME FROM ONGOI OPERATING INCOME	NG UPERATIONS								
excluding amortization of	entrance fee income)	\$1	17,251,368	\$20,08	34,678	\$20,754,98	81	\$19	9,936,649
ESS OPERATING EXPE	NSES								
Excluding depreciation, a	mortization, and interes	t) <u>\$</u> 4	18,067,980	\$44,02	25,745	\$ 46,931,1	57	(49	,140,281)
IET INCOME FROM OF	ERATIONS	\$(30,546,612)	\$(23,9	41,067)	\$(26,176,2	266)	(29,	203,632)
ESS INTEREST EXPENS	SE .	\$1	1,133,185	\$1,096	5,287	\$1,058,878	8	(1,0	23,436)
LUS CONTRIBUTIONS		\$5	554,424	\$847,8	393	\$2,730,578	8	432	2,727
PLUS NON-OPERATING	INCOME (EXPENSES)							
excluding extraordinary i	tems)	\$1	115,742,591	444,47	78,806	\$33,859,53	38	8,2	88,424
IET INCOME (LOSS) BE EES, DEPRECIATION A		\$	84,617,218	\$20,28	39,345	\$9,354,972	2	\$(2	1,505,917)
IET CASH FLOW FROM	ENTRANCE FEES								
otal Deposits Less Refur	ds)	\$2	2,128,376	\$2,123	3,262	\$2,597,30	1	\$(3	5,293)
									* * * * * *
* * * * * * * * * * *	* * * * * * * * * *	* * *	* * * * * * * * *	* * * * * *	* * * * * * * *	* * * * * *	* * * * :		
* * * * * * * * * * * * * * * * * * *	·				* * * * * * *	* * * * * *	* * * * :		
ESCRIPTION OF SECU LENDER	OUTSTA		NG INTER		DATE OF ORIGINATION		TE OF URITY	AM - —	ORTIZATIO PERIOD
* * * * * * * * * *	OUTSTA BALA * * * * * * * * * * *	ANDII ANCE	NG INTER RAT		_			AM	
LENDER * * * * * * * * * * * * * * * * * * *	OUTSTA	* * * * rmula:	NG INTER RAT * * * * * * * * * * * * * * * * * * *		_			AM	
	OUTSTA BALA * * * * * * * * * * * e next page for ratio for 2017 CCA 50 th Pc	* * * rmula: AC Mo	NG INTER RAT * * * * * * * * * * * * * * * * * * *	E	_	* * * * * * *		AM	* * * * * *
LENDER * * * * * * * * * * * * * INANCIAL RATIOS (se	OUTSTA BALA * * * * * * * * * * * e next page for ratio for 2017 CCA 50 th Pc	ANDII ANCE * * * rmula:	NG INTER RAT * * * * * * * * * * so edians tile		* * * * * * * * *			AM	
* * * * * * * * * * * * * * * * * * *	OUTSTA BALA * * * * * * * * * * * e next page for ratio for 2017 CCA 50 th Pc	* * * rmula: AC Mo	* * * * * * * * * * * * * * * * * * *	E	* * * * * * * * * * * * * * * * * * *	* * * * * * *		* * * * *	* * * * * *
LENDER * * * * * * * * * * * INANCIAL RATIOS (se	* * * * * * * * * * * * * * * * * * *	* * * rmula: AC Mo	* * * * * * * * * * * * * * * * * * *	E	* * * * * * * * * * * * * * * * * * *	* * * * * * *		0 2.47	* * * * * *
LENDER * * * * * * * * * * * * **INANCIAL RATIOS (se DEBT TO ASSET RATIO DEBT SERVICE COVERA	* * * * * * * * * * * * * * * * * * *	* * * rmula: AC Mo	* * * * * * * * * * * * * * * * * * *	2018	0.06 2.01 N/A	* * * * * * * * * * * * * * * * * * *		0 2.47 N/A	* * * * * *
LENDER * * * * * * * * * * * **INANCIAL RATIOS (se	* * * * * * * * * * * * * * * * * * *	* * * rmula: AC Mo	* * * * * * * * * * * * * * * * * * *	2018	* * * * * * * * * * * * * * * * * * *	* * * * * * * * * * * * * * * * * * *		0 2.47	* * * * * *
LENDER * * * * * * * * * * * * INANCIAL RATIOS (se DEBT TO ASSET RATIO DEBT SERVICE COVERA DAYS CASH ON HAND * * * * * * * * * * * * *	* * * * * * * * * * * * * * * * * * *	* * * * * * * * * * * * * * * * * * *	* * * * * * * * * * * * * * * * * * *	2018	0.06 2.01 N/A	* * * * * * * * * * * * * * * * * * *		0 2.47 N/A	* * * * * *
LENDER * * * * * * * * * * * INANCIAL RATIOS (SE DEBT TO ASSET RATIO PERATING RATIO DEBT SERVICE COVERA	* * * * * * * * * * * * * * * * * * *	* * * * * * * * * * * * * * * * * * *	* * * * * * * * * * * * * * * * * * *	2018	0.06 2.01 N/A	* * * * * * * * * * * * * * * * * * *		0 2.47 N/A	* * * * * * * * * * * * * * * * * * *
LENDER * * * * * * * * * * * * * INANCIAL RATIOS (se EBT TO ASSET RATIO PERATING RATIO EBT SERVICE COVERA AYS CASH ON HAND * * * * * * * * * * * * * *	* * * * * * * * * * * * * * * * * * *	* * * * ANDII * * * * * * * * * * * * * age Fo	* * * * * * * * * * * * * * * * * * *	Z018 * * * * * * * entage)	0.06 2.01 N/A 6,226	******* MAT 2019		0 2.47 N/A 5574	* * * * * *
LENDER * * * * * * * * * * * * * INANCIAL RATIOS (SEED TO ASSET RATIO PERATING RATIO EBT SERVICE COVERACYS CASH ON HAND * * * * * * * * * * * * * * * * * * *	* * * * * * * * * * * * * * * * * * *	* * * * and the second	* * * * * * * * * * * * * * * * * * *	2018 2018 ******	0.06 2.01 N/A 6,226 * * * * * * * * *	2019 ****** 9/0	* * * * *	0 2.47 N/A 5574 * * * * *	PERIOD * * * * * * * 2020 * * * * * * * *
LENDER * * * * * * * * * * * * * * * * * * *	* * * * * * * * * * * * * * * * * * *	* * * * * * * * * * * * * * * * * * *	* * * * * * * * * * * * * * * * * * *	2018 2018 * * * * * * * entage) 0/0 N/A	0.06 2.01 N/A 6,226	# * * * * * * * * * * * * * * * * * * *	* * * * * * * * * * * * * * * * * * *	0 2.47 N/A 5574 * * * * *	* * * * * * * * * * * * * * * * * * *
EBT TO ASSET RATIO PERATING RATIO EBT SERVICE COVERA AYS CASH ON HAND * * * * * * * * * * * IISTORICAL MONTHL STUDIO ONE BEDROOM TWO BEDROOM COTTAGE/HOUSE	* * * * * * * * * * * * * * * * * * *	* * * * rmula: ACC Meercen * * * * age Fo % ///A	* * * * * * * * * * * * * * * * * * *	2018 * * * * * * * entage) % N/A 3%	0.06 2.01 N/A 6,226 * * * * * * * * * * * * * * * * * * *	****** 2019 ****** % N/A 3%	* * * * * * * * * * * * * * * * * * *	0 2.47 N/A 5574 * * * * *	* * * * * * * * * * * * * * * * * * *
LENDER *********** INANCIAL RATIOS (selection of the service coverates of the service coverate	* * * * * * * * * * * * * * * * * * *	* * * * ANDII * * * * AC Mo ercen tional /// // // // // // // // // // // //	* * * * * * * * * * * * * * * * * * *	2018 * * * * * * entage) % N/A 3% N/A	0.06 2.01 N/A 6,226 * * * * * * * * * * * * * * * * * * *	* * * * * * * * * * * * * * * * * * *	* * * * * * * * * * * * * * * * * * *	0 2.47 N/A 5574 * * * * *	# * * * * * * * * * * * * * * * * * * *
LENDER * * * * * * * * * * * * * * * * * * *	* * * * * * * * * * * * * * * * * * *	* * * * and the second of the	* * * * * * * * * * * * * * * * * * *	2018 * * * * * * entage) 0/0 N/A 3% N/A N/A	0.06 2.01 N/A 6,226 * * * * * * * * * 2019 N/A \$5,883 N/A N/A	****** 2019 ****** % N/A 3% N/A N/A N/A	* * * * * * * * * * * * * * * * * * *	0 2.47 N/A 5574 * * * * *	* * * * * * * * * * * * * * * * * * *

FINANCIAL RATIO FORMULAS

LONG-TERM DEBT TO TOTAL ASSETS RATIO

Long-Term Debt, less Current Portion
Total Assets

OPERATING RATIO

Total Operating Expenses

- Depreciation Expense
- Amortization Expense

Total Operating Revenues — Amortization of Deferred Revenue

DEBT SERVICE COVERAGE RATIO

Total Excess of Revenues over Expenses
+ Interest, Depreciation, and Amortization Expenses
Amortization of Deferred Revenue + Net Proceeds from Entrance Fees
Annual Debt Service

DAYS CASH ON HAND RATIO

Unrestricted Current Cash & Investments
+ Unrestricted Non-Current Cash & Investments

(Operating Expenses — Depreciation — Amortization)/365

NOTE: These formulas are also used by the Continuing Care Accreditation Commission. For each formula, that organization also publishes annual median figures for certain continuing care retirement communities.

H&SC Section 1771.8 Disclosure

The bylaws of Masonic Homes of California require that one trustee on the Board of Trustees (which consists of fewer than 21 trustees) be a resident of the Masonic Homes community. Pursuant to the bylaws, this resident shall be nominated by the resident association of Masonic Homes and approved by the remaining trustees of the Board of Trustees, upon the occurrence of which the resident nominee becomes a full voting member of the Masonic Homes Board of Trustees. These procedures were followed for the period covered by the 2020 Annual Report and, accordingly, a Masonic Homes resident nominated by the resident association served as Resident Trustee during the period.

In addition, the Masonic Homes Board of Trustees maintains two residents to participate as nonvoting Resident Representatives to the Board of Trustees. In accordance with the California Health and Safety Code, one of the two nonvoting Resident Representatives is selected directly by residents of the Masonic Homes community in Union City, California, and the other Resident Representative is selected directly by the residents of the Masonic Homes community in Covina, California. A resident from each of these communities served as a Resident Representative during the period covered by the 2020 Annual Report.

Masonic Homes of California Continuing Care Contract Annual Report Part 7

FORM 7-1 REPORT ON CCRC MONTHLY CARE FEES

		RESIDENTIAL LIVING	ASSISTED LIVING	SKILLED NURSING
[1]	Monthly Care Fees at beginning of reporting period: (indicate range, if applicable)	Market Rate based on varying features of units	Market Rate based on varying features of	Market Rate based on varying features of
[2]	Indicate percentage of increase in fees imposed during reporting period: (indicate range, if applicable)	3%	3%	3%
			· · · · · · · · · · · · · · · · · · ·	ed during the reporting period. a and specify the names of the
[3]	Indicate the date the fee increase value (If more than one (1) increase was			increase.)
[4]	Check each of the appropriate box	es:		
	Each fee increase is based on indicators.	the provider's projecte	d costs, prior year	per capita costs, and economic
	All affected residents were gi implementation. Date of No		is fee increase at le lethod of Notice:	· ·
	At least 30 days prior to the in meeting that all residents were	-	•	ve of the provider convened a
	At the meeting with residents basis for determining the amo			
	The provider provided resider the fee increases. Date of No	_	advance notice of	each meeting held to discuss
	The governing body of the proof, and the agenda for, the method the meeting. Date of Posting	eeting in a conspicuous	-	
[5]	On an attached page, provide a cor amount of the increase and compli- CCRC MONTHLY CARE FEE	iance with the Health an	nd Safety Code. See	e PART 7 REPORT ON
PRO	OVIDER: Masonic Homes of California			
CO	MMUNITY: Union City			

MASONIC HOMES OF CALIFORNIA

Union City

FORM 7-1

ADJUSTMENTS TO MONTHLY FEES

The only monthly fees reported by Masonic Homes of California are the private pension and Social Security income (if any) of each resident. The only adjustment to the monthly fees would be the result of increases of those pension and Social Security payments by the third party payer, and not the result of any increase charged by Masonic Homes of California. Therefore we cannot present a calculation explaining any increase in the amount of fees we report.

For a small population (approx 12%) of residents a Fee For Service contract is established. This type of contract is an accommodation to the residents who do not wish to turn over their assets to MHC and the structure of their fees should reflect approximately market rate.

The 2020 increase in the Monthly Service Fees of **3%** was implemented to adjust for the increase in cost of the services provided to this group of residents. Notice of the fee increase was done one-on-one with each resident affected.

	Mon	thly	Annı	ual	Mc	onthly	Annı	ıal
One Bedroom	YR 2	2019	Entra	ance Fee	YR	2020	Entra	ance Fee
Independent Living	\$	3,646	\$	243,969	\$	3,755	\$	251,288
Assisted Living	\$	5,213	\$	134,826	\$	5,369	\$	138,871
Skilled Nursing Minimum	\$	14,045			\$	14,466		

FORM 7-1 REPORT ON CCRC MONTHLY CARE FEES

		RESIDENTIAL LIVING	ASSISTED LIVING	SKILLED NURSING	
[1]	Monthly Care Fees at be of reporting period: (indicate range, if applic		Market Rate based on varying features of	Market Rate based on varying features of	
[2]	Indicate percentage of ir in fees imposed during r period: (indicate range, i applicable)	eporting	3%	n/a	
		nthly care fees at this communities box, please skip down to the munity.)	<u> </u>		
[3]		ncrease was implemented: 03/0 ease was implemented, indicat		increase.)	
[4]	Check each of the approp	riate boxes:			
	Each fee increase is indicators.	based on the provider's project	ted costs, prior year	per capita costs, an	d economic
		s were given written notice of te of Notice: 01/17/2020	his fee increase at le Method of Notice:	• •	its
	• 1	r to the increase in fees, the detents were invited to attend. D	•	-	convened a
		residents, the provider discusses the amount of the increase, and			
		ed residents with at least 14 day ate of Notice: 01/03/2020	ys advance notice of	each meeting held	to discuss
		of the provider, or the designator, the meeting in a conspicuou f Posting: 01/03/2020 Loc	-	unity at least 14 da	
[5]	amount of the increase an	ide a concise explanation for the decompliance with the Health and REFEE in the Annual Report	and Safety Code. Se	e PART 7 REPOR	RT ON
	OVIDER: Masonic Homes of OVIDER: Covina	California		<u></u>	

MASONIC HOMES OF CALIFORNIA

Covina

FORM 7-1

ADJUSTMENTS TO MONTHLY FEES

The only monthly fees reported by Masonic Homes of California are the private pension and Social Security income (if any) of each resident. The only adjustment to the monthly fees would be the result of increases of those pension and Social Security payments by the third party payer, and not the result of any increase charged by Masonic Homes of California. Therefore we cannot present a calculation explaining any increase in the amount of fees we report.

For a small population (approximately 1.6%) of residents a Fee For Service contract is established. This type of contract is an accommodation to the residents who do not wish to turn over their assets to MHC and the structure of their fees should reflect approximately market rate.

The 2020 increase in the Monthly Service Fees of **3%** was implemented to adjust for the increase in cost of the services provided to this group of residents. Notice of the fee increase was done one-on-one with each resident affected.

	Monthly		Annual		Monthly		Annual	
One Bedroom	YR 2019		Entrance Fee		YR 2020		Entrance Fee	
Independent Living	\$	3,424	\$	243,969	\$	3,527	\$	251,288
Assisted Living	\$	5,136	\$	134,794	\$	5,290	\$	138,838

